NorthStandard Limited Group Solvency & Financial Condition Report 2023

H.E



## Index

### Approval by the Board of Directors

#### **Report of the External Independent Auditor**

#### **Executive Summary**

Regulatory requirement Policy Review of 2022/23

#### **A Business and Performance**

- A.1 Business
- A.2 Underwriting performance
- A.3 Investment performance
- A.4 Performance of other activities
- A.5 Any other information

## **B** System of Governance

- B.1 General information on the system of governance
- B.2 Fit and proper requirements
- B.3 Risk management system including the own risk and solvency assessment
- B.4 Internal control system
- **B.5** Internal audit function
- **B.6** Actuarial function
- B.7 Outsourcing
- B.8 Any other information

### **C** Risk Profile

- C.1 Underwriting risk
- C.2 Market risk
- C.3 Credit risk
- C.4 Liquidity risk
- C.5 Operational risk
- C.6 Other material risks
- C.7 Any other information

### **D** Valuation for Solvency Purposes

- D.1 Assets
- **D.2** Technical provisions
- D.3 Other liabilities
- D.4 Alternative valuation methods
- D.5 Any other information

## **E Capital Management**

E.1 Own funds

E.2 Solvency Capital Requirement and Minimum Consolidated Group SCR

E.3 Use of the duration-based equity risk sub-module in the calculation of the solvency capital requirement

E.4 Differences between the standard formula and any internal model used

E.5 Confirmation of compliance with the SCR and Minimum Consolidated Group SCR E.6 Any other information

## Appendices

- 1. Group Management Responsibilities Map
- 2. Group structure
- 3. Glossary of terms
- 4. SFCR Quantitative Templates

## **Approval by the Board of Directors**

We acknowledge our responsibility for preparing the Group Solvency and Financial Condition Report ("SFCR") in all material respects in accordance with the PRA rules and the Solvency II Regulations.

We are satisfied that:

- a) throughout the financial year in question, the Group has complied in all material respects with the requirements of the PRA Rules and the Solvency II Regulations as applicable to the Group; and
- b) it is reasonable to believe that the Group has continued so to comply subsequently and will continue so to comply in future.

On behalf of the Board of Directors

PA Jennings Director

Date: 25 May 2023

Report of the external independent auditor to the Directors of NorthStandard Limited ('the Group') pursuant to Rule 4.1 (2) of the External Audit Chapter of the PRA Rulebook applicable to Solvency II firms

Report on the Audit of the relevant elements of the Solvency and Financial Condition Report

### Opinion

Except as stated below, we have audited the following documents prepared by NorthStandard Limited as at 20 February 2023:

- The 'Valuation for solvency purposes' and 'Capital Management' sections of the Solvency and Financial Condition Report of NorthStandard Limited as at 20 February 2023, ('the Narrative Disclosures subject to audit'); and
- Company templates S02.01.01, S17.01.01, S23.01.01, S25.01.01, S28.01.01 ('the Templates subject to audit').

The Narrative Disclosures subject to audit and the Templates subject to audit are collectively referred to as the 'relevant elements of the Solvency and Financial Condition Report'.

We are not required to audit, nor have we audited, and as a consequence do not express an opinion on the Other Information which comprises:

- Information contained within the relevant elements of the Solvency and Financial Condition Report, set out about above, which are identified in the Appendix to this report;
- The 'Business and performance', 'System of governance' and 'Risk profile' elements of the Solvency and Financial Condition Report;
- Group templates \$05.01.01, \$19.01.01;
- The written acknowledgement by management of their responsibilities, including for the preparation of the Solvency and Financial Condition Report ('the Responsibility Statement').

To the extent the information subject to audit in the Relevant Elements of the Solvency and Financial Condition Report includes amounts that are totals, sub-totals or calculations derived from the Other Information, we have relied without verification on the Other Information.

In our opinion, the information subject to audit in the Relevant Elements of the Solvency and Financial Condition Report of NorthStandard Limited as at 20 February 2023 is prepared, in all material respects, in accordance with the financial reporting provisions of the PRA Rules and Solvency II regulations on which they are based, as modified by relevant supervisory modifications, and as supplemented by supervisory approvals and determinations.

#### Basis for opinion

We conducted our audit in accordance with International Standards on Auditing (UK) (ISAs (UK)), including ISA (UK) 800 and ISA (UK) 805. Our responsibilities under those standards are further described in the Auditor's Responsibilities for the Audit of the relevant elements of the Solvency and Financial Condition Report section of our report. We are independent of Fairmead Insurance Limited in accordance with the ethical requirements that are relevant to our audit of the Solvency and Financial Condition Report in the UK, including the FRC's Ethical Standard as applied to public interest entities, and we have fulfilled our other ethical responsibilities in accordance with these requirements. We believe that the audit evidence we have obtained is sufficient and appropriate to provide a basis for our opinion.

#### Emphasis of matter - basis of accounting

We draw attention to the 'Valuation for solvency purposes' section of the Solvency and Financial Condition Report, which describe the basis of accounting. The Solvency and Financial Condition Report is prepared in compliance with the financial reporting provisions of the PRA Rules and Solvency II regulations, and therefore in accordance with a special purpose financial reporting framework. The Solvency and Financial Condition Report is required to be published, and intended users include but are not limited to the Prudential Regulation Authority. As a result, the Solvency and Financial Condition Report may not be suitable for another purpose. Our opinion is not modified in respect of these matters.

#### Conclusions relating to going concern

In auditing the Solvency and Financial Condition Report, we have concluded that the directors use of the going concern basis of accounting in the preparation of the Solvency and Financial Condition Report is appropriate.

Our evaluation of the directors' assessment of the Group's ability to continue to adopt the going concern basis included the below:

• Review and challenge of the Group's current plans and budgets, challenging growth assertions and checking that movements were in line with justifiable assumptions and were consistent with our understanding of the business. The 2023/24 budget was assessed based on audited 2023 figures and our general commercial and sector experience;

• Review of the Group's assessment of the risks relating to climate change and assessment of potential impacts on the Groups financial position and forecasts; and

• Review of the latest available Own Risk and Solvency Assessment ('ORSA') return to check compliance with regulatory solvency requirements. This included checking that stress testing was performed and consideration of the results of the stress testing as documented in the ORSA return.

Based on the work we have performed, we have not identified any material uncertainties relating to events or conditions that, individually or collectively, may cast significant doubt on the Group's ability to continue as a going concern for a period of at least twelve months from when the Solvency and Financial Condition Report are authorised for issue.

Our responsibilities and the responsibilities of the directors with respect to going concern are described in the relevant sections of this report.

#### Extent to which the audit was capable of detecting irregularities, including fraud

Irregularities, including fraud, are instances of non-compliance with laws and regulations. We designed procedures in line with our responsibilities, outlined above, to detect material misstatements in respect of irregularities, including fraud. The extent to which our procedures are capable of detecting irregularities, including fraud is detailed below:

• Holding discussions with management and the audit committee to consider any known or suspected instances of non-compliance with laws and regulations or fraud identified by them;

• Gaining an understanding of the legal and regulatory framework applicable to the Group and the industry in which they operate, through discussion with management and the audit committee and our knowledge of the industry;

• Considering the significant laws and regulations of Ireland to be those relating to the industry, financial reporting framework and tax legislation.

• Inspecting minutes from board meetings of those charges with governance to identify any instances of non-compliance with laws and regulations or any known or suspected instances of fraud;

• Inspecting of correspondence with regulatory and tax authorities for any instances of noncompliance with laws and regulations;

• Assessing the susceptibility of the Group's SFCR to material misstatement, including how fraud might occur by making inquiries of Management and the Audit Committee during the planning and execution phases of our audit to understand where they considered there to be susceptibility to fraud, considering the risk of management override of controls and relevant controls established to address risks identified to prevent or detect fraud;

• In response to the risk of management override of controls, assessed the appropriateness of journal entries which met a specific defined criteria by agreeing to supporting documentation, utilising our internal software to aid in the identification of journals meeting our criteria;

• Performing a detailed review of the Group's year-end adjusting entries and investigating any that appear unusual as to nature or amount and agreeing to supporting documentation;

• Communicating relevant identified laws and regulations and potential fraud risks to all engagement team members and remained alert to any indications of fraud or non-compliance with laws and regulations throughout the audit;

• Agreement of the disclosures to underlying supporting documentation;

• Assessed the susceptibility of the SFCR to material misstatement including fraud and identified the fraud risk areas to be the valuations (refer to the key audit matters section above) and management override of controls;

• Obtaining an understanding of the control environment in monitoring compliance with laws and regulations;

• Review of correspondence with the PRA and FCA;

• Review of the Group's Own Risk and Solvency Assessment for indications of any current or future issues in relation to external capital requirements and consequential breaches of laws and regulations; and

• We also communicated relevant identified laws and regulations and identified fraud risks to all engagement team members and remained alert to any indications of fraud or non-compliance with laws and regulations throughout the audit.

#### Other Information

The Directors are responsible for the other Information.

Our opinion on the relevant elements of the Solvency and Financial Condition Report does not cover the other Information and does not express an audit opinion or any form of assurance conclusion thereon.

In connection with our audit of the Solvency and Financial Condition Report, our responsibility is to read the Other Information and, in doing so, consider whether the other Information is materially inconsistent with the relevant elements of the Solvency and Financial Condition Report, or our knowledge obtained in the audit, or otherwise appears to be materially misstated. If we identify such material inconsistencies or apparent material misstatements, we are required to determine whether there is a material misstatement in the relevant elements of the Solvency and Financial Condition Report or a material misstatement of the other Information. If, based on the work we have performed, we conclude that there is a material misstatement of this other Information, we are required to report that fact. We have nothing to report in this regard.

#### Responsibilities of Directors for the Solvency and Financial Condition Report

The Directors are responsible for the preparation of the Solvency and Financial Condition Report in accordance with the financial reporting provisions of the PRA rules and Solvency II regulations.

The Directors are also responsible for such internal control as they determine is necessary to enable the preparation of a Solvency and Financial Condition Report that is free from material misstatement, whether due to fraud or error.

## Auditor's Responsibilities for the Audit of the relevant elements of the Solvency and Financial Condition Report

It is our responsibility to form an independent opinion as to whether the relevant elements of the Solvency and Financial Condition Report are prepared, in all material respects, with financial reporting provisions of the PRA Rules and Solvency II regulations on which they are based.

Our objectives are to obtain reasonable assurance about whether the relevant elements of the Solvency and Financial Condition Report are free from material misstatement, whether due to fraud or error, and to issue an auditor's report that includes our opinion. Reasonable assurance is a high level of assurance, but it is not a guarantee that an audit conducted in accordance with ISAs (UK) will always detect a material misstatement when it exists. Misstatements can arise from fraud or error and are considered material if, individually or in the aggregate, they could reasonably be expected to influence the decision making or the judgement of the users taken on the basis of the Solvency and Financial Condition Report.

A further description of our responsibilities for the audit of the financial statements is located on the Financial Reporting Council's website at: https://www.frc.org.uk/Our-Work/Audit/Audit-and-assurance/Standards-and-guidance/Standards-and-guidance-for-auditors/Auditors-responsibilities-for-audit/Description-of-auditors-responsibilities-for-audit.aspx

#### Report on Other Legal and Regulatory Requirements.

In accordance with Rule 4.1 (3) of the External Audit Chapter of the PRA Rulebook for Solvency II firms we are required to consider whether the Other Information is materially inconsistent with our knowledge obtained in the audit of Fairmead Insurance Limited's statutory financial statements. If, based on the work we have performed, we conclude that there is a material misstatement of this other information, we are required to report that fact. We have nothing to report in this regard.

BDO LLP 55 Baker Street London

W1U 8EW

31 May 2023

Appendix - Relevant elements of the Solvency and Financial Condition Report that are not subject to audit

Solo standard formula

The relevant elements of the Solvency and Financial Condition Report that are not subject to audit comprise:

• Elements of the Narrative Disclosures subject to audit identified as 'unaudited'

## **Executive Summary**

The Directors present the Solvency Financial Condition Report ("SFCR") for NorthStandard Limited ("NorthStandard" or "the Company"), based on the financial position as at 20 February 2023.

## **Regulatory Requirement**

The Company's headquarters are in the United Kingdom. Within the United Kingdom, the company is authorised by the Prudential Regulation Authority (PRA) and dual regulated by the PRA and the Financial Conduct Authority (FCA). Both the PRA and the FCA operate a risk-based approach to supervision, which places emphasis on the need for regulated firms to have in place robust risk management frameworks. The PRA's general objective is to promote the safety and soundness of the firms it regulates and is the company's lead regulator. The FCA is the company's conduct regulator.

NorthStandard is required to produce a Solvency & Financial Condition Report (SFCR) by the PRA Rulebook, SII Firms/Reporting/Parts 3 to 6.

Contact details for the PRA and the FCA can be found on their respective websites:

www.bankofengland.co.uk/pra

www.fca.org.uk

The Company's external auditor is

BDO LLP 55 Baker Street London W1U 7EU

#### Policy

The Group is required by Part 6.1 of the PRA Rulebook to have appropriate systems and structures in place to fulfil the requirements for the SFCR and a written policy in place to ensure the appropriateness of the information enclosed.

The Company maintains a Group Reporting and Public Disclosure Policy which captures the SFCR. This is reviewed annually and was last approved in April 2023.

## Review of 2022/23

NorthStandard declared a general premium increase of 15% for the 2022 policy year, of which 7.5% was directly attributable to the costs of meeting the escalating value of International Group pool claims. This general increase, combined with a small increase in entered tonnage and an increase in the cost of International Group reinsurance passed onto Members, saw Mutual P&I premium increase from US\$278.8 million to US\$334.0 million.

Non-mutual premium reduced by US\$13.4 million from US\$104.9 million to US\$91.5 million. This reflects the combination of exchange rate movements, reducing the US Dollar value of premiums written in other currencies, with a decision to pause underwriting Aquaculture business from 1 January 2022 whilst a strategic review of the sustainability of the product was undertaken.

The cost of claims in a year tends to be driven by our experience of large claims (those over US\$1 million) on the most recent policy year. At the twelve-month development stage of the 2022/23 policy year the Group has experienced fewer large claims than at the same stage of the 2021/22 policy year. As at 20 February 2023, the pool claim activity for the 2022/23 policy year has reduced significantly in both number and value of claims compared to 2021/2022, and no pool claims have been reported by Members of the Group. This positive current policy year experience has been somewhat offset by deteriorations on prior policy years in the current financial year. Overall, gross claims incurred have reduced from US\$469.6 million to US\$281.8m, with net claims reducing from US\$60.7 million to US\$53.2 million.

Administrative expenses have increased from US\$47.1 million to US\$61.4 million. The increase is largely accounted for by amortisation and impairment charges of US\$10.1 million against intangible assets as a result of the go-live of a software development project in the year.

The total investment return, net of expenses and charges, was a loss of US\$5.3 million compared to a loss of US\$9.3 million in the prior year. The Group suffered a loss on foreign exchange of US\$10.8 million in the year (2022: US\$0.4 million).

Overall, the Group recorded a deficit after tax of US\$12.5 million compared to a surplus after tax of US\$13.9 million in the prior year.

Immediately following the year end, the Company merged with The Standard Club Limited to form the NorthStandard Group. The merger was concluded by the Company becoming the sole member of The Standard Club Limited. The Company changed its name to NorthStandard Limited from The North of England P&I Association Limited with effect from 20 February 2023.

# A Business and Performance (Unaudited)

## A.1 Business

## **Principal Activities**

The principal activities of the Group are the insurance and reinsurance of marine P&I, FD&D and War Risks on behalf of Members. The company also underwrites Hull, P&I, Personal Accident and Aquaculture business for its policyholders.

The principal activities of the Group's subsidiaries are marine insurance and insurance broking.

## Strategy

Following the completion of the merger with The Standard Club Limited immediately following the end of the financial year, the Company's strategy statements, strategic objectives and key performance indicators ('KPIs') are all subject to review by the Board of Directors. An assessment of performance in the year requires reference to the expiring strategic objectives and key performance indicators, which is provided below.

NorthStandard's purpose is to enable our Members and Clients to trade with confidence, and NorthStandard's vision statement is to be the global marine insurer of choice. The Directors have developed four strategic goals to further the vision as follows:

- Increase our mutual and diversified income
- Be a leader in all our key service and product areas
- Build our financial strength and standing in the International Group
- Empower our people to develop and connect responsibly with our communities and the environment.

Key Performance Indicators ("KPIs") have been identified against which management report to the Board on a regular basis to monitor the achievement of these strategic goals.

## **Business Performance**

The Group's key financial and other performance indicators were as follows:

	2023 US\$M	2022 US\$M
Gross written premiums	447.7	406.2
(Deficit) / surplus after tax	(12.5)	14.0
Free reserves (total accumulated surplus)	321.3	332.3

## A.2 Underwriting Performance

NorthStandard declared a general premium increase of 15% for the 2022 policy year, of which 7.5% was directly attributable to the costs of meeting the escalating value of International Group pool claims. This general increase, combined with a small increase in entered tonnage and an increase in the cost of International Group reinsurance passed onto Members, saw Mutual P&I premium increase from US\$278.8 million to US\$334.0 million.

Premiums for FD&D reduced by US\$1.2 million, whilst an increase in additional war risk premiums charged where vessels are operating in areas of perceived enhanced risk contributed to an increase of war premium by US\$0.9 million.

Non-mutual premium reduced by US\$13.4 million from US\$104.9 million to US\$91.5 million. This reflects the combination of exchange rate movements, reducing the US Dollar value of premiums written in other currencies, with a decision to pause underwriting Aquaculture business from 1 January 2022 whilst a strategic review of the sustainability of the product was undertaken.

Premium written by business segment is as follows:

	2023	2022
	US\$M	US\$M
P&I	334.0	278.8
FD & D	20.0	21.2
War	2.2	1.3
Fixed Premium	91.5	104.9
	447.7	406.2

The cost of claims in a year tends to be driven by our experience of large claims (those over US\$1 million) on the most recent policy year. At the twelve-month development stage of the 2022/23 policy year the Group has experienced fewer large claims than at the same stage of the 2021/22 policy year. In addition, an increase in the frequency and severity of Covid-19 related crew claims in the prior year has not been repeated in the current year. The prior financial year was also characterised by a very high level of activity on the International Group pool, including two pool claims from Members of the Group as at 20 February 2022 on the 2021/22 policy year. As at 20 February 2023, the pool claim activity for the 2022/23 policy year has reduced significantly in both number and value of claims compared to 2021/2022, and no pool claims have been reported by Members of the Group. This positive current policy year experience has been somewhat offset by deteriorations on prior policy years in the current financial year. Overall, gross claims incurred have reduced from US\$469.6 million to US\$281.8m, with net claims reducing from US\$60.7 million to US\$53.2 million.

Total operating expenses have increased from US\$47.1 million to US\$61.4 million. The increase is largely accounted for by amortisation and impairment charges of US\$10.1 million against intangible assets as a result of the go-live of a software development project in the year. The Group also incurred costs of US\$4.3 million on merger related activities.

## A.3 Investment Performance

The Group's investment assets produced a loss of US\$5.3 million in the year. The portfolio remains invested in highly liquid government and investment grade corporate securities. The Group has derivative contracts in place designed to increase stability for the Group where the majority of income is in US Dollars but a large proportion of administrative expenses, including staff costs, are incurred in Sterling.

## A.4 Performance of Other Activities

Overall, the Group's surplus after tax reduced from US\$14.0 million in 2022 to a loss of US\$12.5 million in 2023.

The total accumulated surplus attributable to Members decreased from US\$332.2 million at 20 February 2022 to US\$321.3 million at 20 February 2023. The decrease is a result of the surplus recorded above, together with movements on the Group's defined benefit pension deficit and revaluation of the land and buildings recorded in other comprehensive income.

## A.5 Any Other Information

Immediately following the year end, the Company merged with The Standard Club Limited to form the NorthStandard Group. The merger was concluded by the Company becoming the sole member of The Standard Club Limited, and the former members of The Standard Club Limited becoming members of the Company. The Company changed its name to NorthStandard Limited with effect from 20 February 2023.

Accounting for the merger, including the fair value of assets and liabilities assumed and consequential negative goodwill, has not been finalised at the date of issue of this Solvency and Financial Condition Report. The impact on the financial position and future performance of the Company and the Group it heads as a result of the merger is expected to be significant, with a significant increase in the Group's capital and reserves and gross written premiums with effect from 20 February 2023.

The conclusion of the merger does not result in the adjustment to any amounts recognised in the Solvency and Financial Condition Report subsequent to the balance sheet date.

# **B** System of Governance (Unaudited)

## **B.1** General Information on the System of Governance

The Directors are collectively responsible for the long-term success of the Group, setting the strategic aims and ensuring that obligations to Members and others are understood and met.

The Board of Directors is responsible for directing the affairs of the Group in compliance with statutory and regulatory requirements. The Board consists of seven to nine Member Directors, up to two Executive Directors and up to five Independent Directors. The Directors have a Nominations and Remuneration Committee, which evaluates the performance of the Directors, proposes new Directors, and determines the Group Remuneration Policy including the policy for remuneration of the Group's Executive and Non-Executive Directors and senior managers.

The Members Board provides a forum for Members to play an enhanced role in the governance of the Group. It has separate committees to consider matters relating to the P&I Class and FD&D Class and an Elections Committee which considers appointments to the Members Board.

The Members Board has the power to nominate Directors. Any Director so appointed may serve until the next annual general meeting, when they must retire and may offer themselves for reappointment by the Members.

The system of governance adopted is considered appropriate for the nature, scale and complexity of the risk inherent in the business.

## **B.2 Fit and Proper Requirements**

The Group has a policy which is owned by the Group Nominations and Remuneration Committee and is reviewed annually. The policy requires that prior to approving the appointment of any candidate as a Responsible Person, the Board of Directors must take appropriate steps to ensure that the candidate is fit and proper to perform the relevant role or function. This assessment includes, but is not limited to, confirmation that the candidate:

- Has the appropriate personal characteristics;
- Possesses the required level of competence, knowledge and experience;
- Has the relevant qualifications; and
- Has undergone or is undergoing all training required to perform the role or function effectively and in accordance with all relevant requirements.

The policy also sets out that the Board of Directors must review and confirm annually whether the Responsible Persons meet, and continue to meet, the applicable requirements.

The goals pursued by this policy are to:

- Ensure that Group undertakings comply with all applicable laws, regulations and prudential standards ("Requirements") relating to the fitness and propriety of persons who effectively run and/or perform a key or designated function for that undertaking ("Responsible Persons");
- Clearly describe the procedure for assessing the fitness and propriety of Responsible Persons, both when being considered for the specific position and on an on-going basis;
- Clearly describe the situations that give rise to a re-assessment of applicable Requirements:
- Clearly describe the Group's procedures and internal standards for assessing the skills,

knowledge, expertise and personal integrity of other relevant personnel not subject to Requirements, both when being considered for the specific position and on an on-going basis.

The Head of Group Compliance is responsible for monitoring all Requirements on an on-going basis in order to identify any matters which necessitate the Requirements to be reassessed and updates the NorthStandard Company Secretary as appropriate. The Requirements shall be reassessed in the event of the following:

- any change or proposed change to the relevant laws, regulations and prudential standards in any jurisdiction where any Group undertaking conducts business;
- a Group undertaking commencing or proposing to conduct business in any jurisdiction where it does not currently do so.

This policy is reviewed on an annual basis by the NorthStandard Company Secretary and upon notification of any change or proposed change noted above.

#### **Approved Persons**

NorthStandard Group maintains a Management Responsibilities Map (Appendix 1), setting out details of all individuals approved or authorised to undertake senior management, controlled or certification functions.

This map includes the regulatory structure of the Group and identifies the reporting lines applicable to all approved persons.

## **B.3 Risk Management System Including the Own Risk and Solvency Assessment (ORSA)**

#### **Risk Culture**

The Group's aim is to embed a strong culture of risk management at all levels within the organisation, so that all members of staff understand their role and their relationship to risk management. The Risk and Compliance department engages throughout the business to ensure that the risk management and ORSA framework are understood at all levels.

#### **Board Oversight of Risk Management**

The Board is responsible for setting strategy – including target capital coverage – and for establishing risk appetite which is expressed in the Board's risk appetite statements. The Board is also responsible for putting in place systems of governance around risk management and has ownership of the ORSA framework and documentation.

#### Group Risk Committee

The Board has established a Group Risk Committee ("GRC") to which it has delegated key responsibilities within the ORSA framework. The scope of the GRC's responsibilities is group-wide and includes the following key areas:

**Governance:** Oversee the integration of risk management across the Group and ensure the framework is aligned with its strategic objectives. Review the risk management framework including its documentation and related policies and procedures.

**Regulatory:** Review the Group's regulatory position, the outcome from regulatory assessments, regulatory breaches and mitigating actions or responses.

**Risk appetite:** Review and make recommendations in respect of risk appetite.

**Risk policies:** Review the Group's risk policies and policies in respect of compliance with legal obligations.

**Risk identification, measurement, control and reporting:** Oversee the production and maintenance of risk registers and assess the appropriateness of risk management controls including controls over illegal acts. Set appropriate risk indicators, monitor and review risk reporting against risk indicators and review mitigating actions for reporting exceptions. Review risk profiles against the Board's risk appetite.

**Investment risk:** Oversight of investment risk including compliance with the Board's agreed appetite for investment risk and ensuring that investment management and decisions are within the framework agreed by the Board for managing investment risk including market and counterparty risks.

**Capital management :** Review the method of assessment of capital requirements and the outputs of those processes.

**Stress tests and reverse stress tests:** Review stress tests and reverse stress tests and assess their adequacy and effectiveness in testing the robustness of the Group's business model.

**ORSA assessment:** Review ORSA documentation, assess its adequacy and effectiveness in capturing the ORSA system and its outputs and assess its compliance with regulatory requirements.

#### **Enterprise Risk Management Committee**

To ensure sound risk management principles and practices are embedded within the business, management have formed an Enterprise Risk Management committee ("ERM committee"). This committee meets at least three times each year and its responsibilities broadly follow those of the GRC but at a more granular management level. This committee is chaired by North's Chief Risk Officer ("CRO").

#### **Reserving Committee**

The Reserving Committee is a management committee chaired by the Group's Actuary. This committee meets at least four times each year and includes representatives from key functional areas of claims and underwriting as well as the Chief Actuaries for both the UK and Ireland, the CEO of North EU, the Chief Financial Officer and representatives from the Group Risk function. The committee's responsibilities are to review, challenge and develop the process for arriving at the Group's reserving and technical provisions and the results thereof.

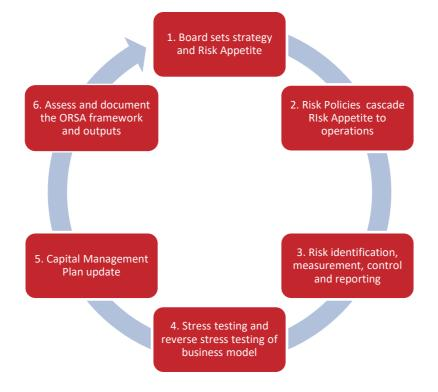
#### **Investment Committee**

The Board has formed an Investment Committee, the principal role and duties of which are to:

- i) review the investment strategy of the Company against the risk appetite and risk framework approved by the Directors;
- ii) monitor investments and their performance against benchmark as appropriate;
- iii) review and monitor the performance of investment managers and advisors, and make recommendations as to their appointment; and
- iv) ascertain the outlook for key investment markets.

#### **Risk Management Framework**

The risk management framework has been developed over several years and is summarised below. The process operates as a feedback loop and reflects the requirement to reconsider strategy and risk appetite in view of risk assessment, results and capital requirements. Each step in the cycle may be iterative and may be revisited as a result of the outputs of subsequent steps.



The core elements of the steps above are as follows:

Core Element	Description
Board sets strategy and risk appetite	Quantitative parameters set for each primary category of risk – underwriting, market and operational.
	A total risk limit set as an absolute amount at a 1 in 20 year probability.
	Target capital coverage established as a range by reference to the overall risk limit.
Risk policies cascade risk appetite to operations	Set out the operational response to the Board's risk appetite for risk within underwriting, reinsurance, investment, operations and capital management.
	Establish documentary link between risk appetite and operational processes and procedures.
	Separate policies to support other areas of internal governance covering internal audit, valuation of assets and liabilities, remuneration and outsourcing.
Risk identification,	Risk register
measurement, control and	Central repositories for all risks identified by the Group.

Assess and document the ORSA framework and	funds or local equivalents), minimum and solvency capital requirements (or local equivalents) and rating agency capital calculations. Brings together the above features to assess the Group's risk and solvency position against its key strategic goals.
Capital management plan update	Performed for each separate business unit on a commercial basis and for each relevant jurisdiction on a regulatory basis. Outputs are forecast free reserves, regulatory capital (own
	Stress tests assess the impact of adverse scenarios on the Group's business model. Reverse stress tests ascertain the circumstances which could cause the Group's business model to fail.
Stress testing and reverse stress testing of business model	Assessment at a 1 m 20-year probability represents the position against the Board's stated risk appetite. A combination of adverse scenarios identified by the Risk function, the Board or the GRC and those set by regulators are assessed.
	Correlation applied between risks and risk categories to reach overall assessment. Assessment at a 1 in 20-year probability represents the position
	<b>Risk profile</b> Calculation performed independently of risk owners to provide segregation in the process. Variety of actuarial (statistical or mathematical) and practical techniques employed.
	<b>Risk tolerance and risk indicators</b> Risk indicators are assigned to each risk and sub-components as agreed with risk owners. Risk owners report quarterly on their risk indicators to the ERM Committee and the Group Risk Committee.
	Assessment of potential impact, mitigation in place or required and changes required to the risk register.
	<b>Emerging risk protocol</b> Process for risk identification by anybody within the organisation.
	Key controls identified for all risks with the accepted risk treatment (prevent, mitigate or accept).
reporting	Constructed on the basis of "key" risks comprising of sub-risks and risk components. Responsibility for the oversight of each key risk is assigned to an individual risk owner.

#### **Own Risk and Solvency Assessment ("ORSA")**

The Group has in place an ORSA policy. The purpose of this policy is to set out the processes and methodologies for carrying out the ORSA.

Each ORSA process takes place as part of the group's annual strategic and capital management cycle. Overall responsibility for oversight of the process rests with the CRO. Final review, approval and sign-off is undertaken by the ERM committee, the GRC and the Board itself.

The numeric element of the ORSA process begins its cycle following the Board's approval of the updated business plan in November, with an updated ORSA report presented to the February Board meeting.

The ORSA process assesses the Group's 5-year business plan.

## **B.4 Internal Control System**

The Group has a robust system of internal controls which is designed to provide reasonable assurance that its financial reporting is reliable, it is compliant with applicable laws and regulations and its operations are effectively controlled. The directors are ultimately responsible for overseeing and maintaining the adequacy and effectiveness of the risk management and internal control systems. In practice, the oversight and management of these systems necessarily involves Board committees, members of senior management and the risk, finance and compliance teams.

Internal controls are documented in the Group's policies and procedure manuals, covering all applicable regulatory requirements and core areas of operation. They are also summarised in the risk register, which ensures they are appropriate for use in managing the risks faced by the Group to within the documented risk appetite.

The key elements of the Group's internal control framework are:

**Corporate governance:** sets out how people and committees are organised and managed to support strategic and operational objectives.

Planning and budget process: supports the implementation and monitoring of corporate strategy.

**Risk management:** facilitates the identification, assessment, mitigation and reporting of risk.

**Compliance:** monitors compliance with legal and regulatory requirements, identifies and monitors the control of legal and regulatory risks.

Control policies and processes: govern the management and oversight of key risks.

**Information and communication:** used to assess whether the components of control are present and functioning, identifies control deficiencies to those responsible for taking corrective action.

**Assurance:** reporting on the effectiveness of internal controls.

#### **Risk and Compliance Functions**

The CRO leads the Risk and Compliance Department and formally reports to the GRC at least three times each year. The CRO has a direct and independent line of contact to the GRC at any time.

## Key activities undertaken by the Group's Risk and Compliance functions are summarised as follows:

Identifying & Assessing	<ul> <li>Assess relevant risks and controls</li> <li>Determine applicable requirements</li> <li>Make initial assessment of risk valuation and identify risk limits</li> </ul>
Monitoring & testing	<ul> <li>Monitor policies and procedures and compliance with them</li> <li>Liaising with other internal control functions to ensure co-ordinated approach</li> <li>Monitoring of risk valuations and risk indiators compared to set limits</li> <li>Stress testing and risk scenario analysis</li> </ul>
Advising (Including Regulatory)	<ul> <li>Provision of relevant advice and training</li> <li>Interaction with worldwide regulators</li> <li>Proposals for risk appetite and tolerance limits</li> </ul>
Reporting	<ul> <li>Reporting on activities to relevant Board committees and, ultimately, the Board.</li> </ul>

## **B.5 Internal Audit Function (Outsourced)**

The Group outsources its Internal Audit function to PWC. The relationship is governed by a detailed engagement letter, charter and plan. The scope of the internal audit programme is to determine whether the group's risk management, control and governance processes, as designed and represented by management, are adequate and functioning in a manner to ensure that:

- Risks are appropriately identified and managed;
- Interaction with the various governance groups occurs as needed;
- Significant financial, management and operating information is accurate, reliable and timely;
- Employees' actions are in compliance with policies, standards, procedures and applicable laws and regulations;
- Resources are acquired economically, used efficiently and adequately protected;
- Programs, plans and objectives are achieved;
- Quality and continuous improvement are fostered in the Group's control process;
- Significant legislative or regulatory issues impacting the Group are recognised and addressed properly; and
- Consistency of standards and approach across the various elements and companies within the Group.

In addition, the Internal Audit function can be asked by the business, the second line of defence or the Board to carry out specific one-off tasks where its knowledge and expertise can be utilised without compromising its independence. All internal audit work results, including one-off tasks, are reported to the Group Audit Committee.

Independence and objectivity from the activities that Internal Audit reviews is achieved by ensuring that:

- There is a direct line of reporting to the Group Audit Committee;
- All internal audit activities are free of influence from anyone in the organisation, including matters of audit selection, scope, procedures, frequency, timing or report content;
- Members of the Internal Audit function are able to meet with the Group Audit Committee on request of the Board or Group Audit Committee;
- The function has the necessary skills and resources required to deliver the internal audit plan;
- Internal Audit has the authority to audit all parts of the business; and
- Internal Audit has full and complete access to all information, records, facilities and personnel relevant to the performance of an audit.

## **B.6 Actuarial Function (Outsourced)**

The Actuarial Function is outsourced to ensure appropriate levels of technical resource and expertise are available to the Group. The Actuarial Function is outsourced to Lane Clark & Peacock.

The outsourcing provider provides a Chief Actuary, as defined by PRA rules. This appointment is approved by the Board and subject to review, on an on-going basis, in accordance with the Group's policy and procedures concerning the fitness and propriety of regulated function holders.

The Actuarial Function is independent of other functions and is constituted by individuals who have a sufficient level of independence from the Group's senior management team. The Actuarial Function is appointed by, and reports to, the GRC.

The key areas of responsibility for the Actuarial Function include:

**Technical provisions:** Co-ordinating the calculation, ensuring the appropriateness of methods, assumptions, data and models used, and informing the Board of the reliability and adequacy of the calculation.

**Expressing an opinion on the overall underwriting policy:** This includes an assessment of the sufficiency of premiums, underwriting policies and processes, profitability and volatility within underwriting and pricing models.

**Expressing an opinion on the adequacy of reinsurance arrangements:** This includes an assessment of the reinsurance programme and security, evaluation of alternative reinsurance programmes, calculation of reinsurance recoveries in technical provisions and the ORSA and reinsurance policies.

**Contribution to risk management:** with particular focus on the appropriateness of risk modelling underlying the calculation of capital requirements and the ORSA.

The Actuarial Function is required to report on its findings in each of the four areas above as a minimum, on an annual basis. The component reports are produced for each of these areas at the time that the analysis is completed. These component reports are then combined into an annual aggregate report which includes comments on the Actuarial Function's contribution to the Group's risk management system.

## **B.7 Outsourcing**

The Group outsources certain functions and activities to take advantage of economies of scale and external expertise. The actuarial and internal audit functions represent the most significant activities which are outsourced to external providers, as described above.

The Group has adopted an Outsourcing Policy which establishes a prudent risk management framework in relation to the management of outsourced arrangements and ensures compliance with relevant regulatory requirements. The Policy covers the entire outsourcing lifecycle, from identifying the need for outsourcing through relationship management and oversight, including performance measurement and reporting, and provides processes to effectively manage the risks associated with outsourcing relationships.

## **B.8 Any Other Information**

Following the merger of North and Standard clubs some changes to the system of governance for the combined club have taken effect after the SFCR reporting date. The governance structure remains largely the same however the composition of the Board and Board sub-Committees has changed to support the integration and ensure representation from both organisations.

The existing risk management frameworks and internal control systems are similar within both clubs and as part of the integration, work will be undertaken to align the frameworks and ensure consistency of approach across the combined organisation. No material changes to the risk management frameworks and internal control systems as described above are expected.

At 2023 year end NorthStandard Group produced a standalone ORSA report based on the assumption that the merger did not go ahead with an addendum which gave consideration to the risk and capital implications for the merged entity. For the 2023/24 ORSA the report will be produced to reflect the combined position.

# C Risk Profile (Unaudited)

## Overview

The Group operates a low-risk business model that is supported by a robust risk management framework which ensures risks are well understood and controlled. Policies and procedures are in place to ensure risks are managed within the Board's risk appetite.

A breakdown of the valuation of risks within the SCR is included within section E2.

## **Risk Profile Drivers and Measures**

An overview of the principal risks associated with the Group's business including an outline of how each is managed follows. Risks are recorded in the risk register and are allocated to risk categories which are aligned to Board's risk appetite statements. For internal risk valuation purposes, risks are valued across a range of probabilities by combining both actuarial and practical techniques. Our risk profile is calculated by our stochastic capital model, providing a consistent presentation of the possible deviation from business plan expectation for all risks and business entities. Meetings with risk owners take place to discuss the valuation of their risks.

For premium risk, we calculate model parameters based on our own claims history to set claims value and volatility expectations. Resulting parameters are incorporated into our stochastic capital model alongside our current reinsurance programme to calculate the range of future net claims (after reinsurance).

The modelling of reserving risk is based on our own claims history and takes into account our reinsurance programme.

Market risk for investment assets (including pension scheme assets) is provided by our investment advisors through an economic scenario generator (ESG). This information feeds directly into our stochastic capital model.

Some risks facing the Group are not quantifiable using statistical or mathematical techniques. These risks are considered individually to assess their possible risk valuations across a range of likelihoods.

At each selected probability point (e.g. a likelihood of one in twenty years), the relevant individual risks within each risk category (underwriting, market and operational) are correlated to provide values against the risk appetite statements. These figures are further correlated between risk categories to provide an overall value to compare to the risk limit shown in the statement of Board risk appetite.

## Stress and Scenario Testing

The stress and scenario framework is an important part of the Group's risk management framework and is applied to a range of business processes to assist management and the Board in understanding the potential vulnerabilities within the business model and business plans. This approach is overseen by the ERM committee and is designed to provide qualitative and quantitative information on the implications arising from specific adverse scenarios, including any mitigating actions available.

There are three main elements to the stress and scenario framework:

**Sensitivity testing** involves looking at the impact on the Group's business model of changing a single business plan assumption.

**Stress and scenario testing** involves changing a number of business plan assumptions at once to reflect a stressed but plausible economic or business scenario.

**Reverse stress testing** involves consideration of scenarios which could render the Group's current business model unviable.

## C.1 Underwriting Risk

The Group includes companies that issue contracts that transfer insurance risk.

The principal risk the Group faces under insurance contracts is that actual claims payments or the timing thereof, differ from expectations. This risk is influenced by pricing, the frequency of claims, severity of claims and the subsequent development of long-tail claims or latent claims.

In addition, the Group faces the risk of a catastrophic loss event, where the likelihood of the claim occurring is classified as extremely remote. This equates to a claim with a 1 in 200 chance of occurring.

The Group's underwriting strategy is to seek a diverse and balanced portfolio of risks to limit the variability in outcomes. Business is spread across geographical regions and vessel types and sizes. Underwriters calculate premiums for each risk written on a range of criteria, including (but not limited to) financial exposure, loss record, risk characteristics, limits and deductibles. The Group also recognises that insurance events are random by nature and that the actual number and size of events may vary from those estimated using established statistical techniques.

The objective is to ensure that risks are mitigated to a level within the statement of risk appetite approved by the Board. To achieve this, the controls operated include:

- Comprehensive reinsurance programme covering both vertical risk (one claim of a very high individual value) and horizontal risk (where many claims accumulate to a high value);
- Experienced underwriters operating to detailed procedural guidance, established authority limits and appropriate management review;
- Regular review of claims reserves, both for individual claims and in the aggregate;
- Monitoring of the claims environment to ensure that changes which could influence the future valuation of claims are recorded and accounted for; and
- Setting of overall technical provisions at a prudent percentile of confidence in accordance with the reserving policy approved by the Group Audit Committee and the Board.

Each of these mitigation techniques is monitored regularly to ensure that there have been no changes within the book of business or the insurance market which would render them ineffective or significantly less effective. In addition, regular monitoring of compliance with internal controls takes place to ensure their continuous effectiveness.

Given the wide spread of business there are no material underwriting risk concentrations for the Group.

## C.2 Market Risk

Market risk is the risk that the value of the Group's assets, liabilities or income from its assets may fluctuate due to market movements. Sources of general market risk include movements in interest rates (interest rate risk), exchange rates (currency risk) and asset prices (price risk) – all are further detailed below. It is important to note that none of these sources of risk is independent of the others.

The guiding principle for the Group's investment risk management, including market risk, credit risk and liquidity risk, is the Prudent Person Principle (as articulated in the Solvency II Directive as applicable in the UK). In particular:

- Investment risks have been confirmed as 'ancillary' to those associated with the writing of insurance business, and defined as such within the Board's risk appetite;
- Some investment activities are outsourced to expert managers and advisers, although the Group Risk Committee remains responsible for the investment risk undertaken by the Group;
- Investment parameters specify detailed quantitative restrictions for all mandates; and
- The use of derivatives is strictly controlled and monitored.

Market risk is managed by adjusting the allocation to asset classes to reflect the investment risk appetite approved by the directors. The concentration of investments into any one asset is also restricted. The asset class allocation seeks to match assets against technical provisions by currency and maturity. In addition, the Group ensures minimal risk is taken with committed regulatory capital.

Monitoring of the risk position compared to risk appetite takes place regularly using information from investment managers and custodians, specific value at risk models and economic scenario generators. Risk concentrations are captured using the 'look through' facilities within these models.

## **Currency Risk**

Currency risk is the risk that the fair value of future cash flows of assets and liabilities will fluctuate because of changes in foreign exchange rates. The Group operates internationally and its exposures to foreign exchange risk arise primarily with respect to the US Dollar and UK Sterling but also Euro and other global currencies. The asset allocation policy applied to the investment portfolio contains provisions for matching of assets and liabilities by currency to mitigate exposure to currency risk.

#### Interest Rate Risk

Interest rate risk is the risk that the fair value or future cash flows of a financial instrument will fluctuate because of changes in market interest rates. Interest rate risk arises primarily from the nature and term of investments held and is managed through the buying and selling of appropriate fixed interest securities of different durations.

#### **Price Risk**

Price risk is the risk that the fair value or future cash flows of a financial instrument will fluctuate because of changes in market prices. The Group is exposed to price risk on its holdings in debt securities.

The Group manages its exposure to price risk by setting constraints on its investments and by limiting its investments in each country, sector and market. Market valuations are obtained both from investment managers and custodians on a regular basis.

## C.3 Credit Risk

Credit risk is the risk that a counterparty will cause a financial loss by failing to discharge an obligation to a Group company. This risk arises principally on the Group's financial assets, including investments, reinsurance recoveries and premium receivables.

Investment related credit risk is managed through the board-approved investment guidelines issued to the investment managers. The guidelines impose strict diversification limits by credit rating, maturity and per issuer.

Non-investment related credit risk is managed through monitoring of overdue receivables from policyholders on a regular basis, and by the requirement for all reinsurers providing security on the Group's reinsurance programmes to comply with a minimum rating requirement.

The most significant concentration of credit risk lies within the reinsurance recoveries, in particular those from one reinsurer (NorthStandard Re – formerly known as NEMIA) which has been established by the members of NorthStandard but does not form part of the Group. NorthStandard Re is rated 'A' by Standard and Poor's and the risk to the Group is viewed as negligible in all but the most extreme circumstances.

## C.4 Liquidity Risk

Liquidity risk is the risk that cash may not be available to pay obligations when due at a reasonable cost. Liquidity risk is managed in accordance with the Group's Liquidity Policy by maintaining adequate reserves and banking facilities and ensuring that the spread of investments across short, medium and long term funds will enable any short term funding requirements to be met.

Liquidity is continuously monitored by review of actual and forecast cash flows and the Group has negligible liquidity risk in normal business circumstances. Premiums are received well in advance of liabilities and most assets are traded in extremely liquid markets so that funds are available from the sale of these without material discount in all but the most extreme cases.

The liquidity position is monitored under stressed scenarios which include major claim events and reductions in market liquidity. A detailed analysis of the maturity profile of financial instruments at the reporting date is included within the financial statements.

## **C.5 Operational Risk**

The Group is exposed to operational risk, defined as the risk of loss resulting from inadequate or failed internal processes, people and systems or from external events. In particular, this includes the risk of business disruption, of compliance or regulatory breaches, or of poor service delivery, any of which could result in damage to the Group's reputation and reduce its ability to meet its stated objectives.

Primary responsibility for the development and implementation of controls to address operational risks rests with senior management. The main operational risks identified relate to compliance with legal and regulatory requirements and those related to business continuity and provision of IT services, including information security. These risks are separately identified within the risk register. There is no specific concentration of risk in this category.

Operational risk controls are many and varied given the wide range of possible causes, including controls in the following areas:

- Regular review of service delivery standards and prompt investigation of potential shortfalls in service delivery;
- Dedicated risk and compliance department with access to appropriate professional advice;
- Detailed business continuity planning and regular testing of recovery plans;
- Information security assessments, detailed gap analysis, and roll out of updated procedures and policies;
- Dedicated human resources department ensuring appropriate monitoring of recruitment and performance of staff members;
- Monitoring of monthly financial results and comparison of results to budget and forecast; and
- Regular monitoring of and interaction with all branches and subsidiaries.

## C.6 Other Material Risks

## **Pension Risk**

The Group operates two defined benefit pension schemes and is accordingly exposed to changes in the valuation of scheme assets and liabilities. Both schemes are closed to the future accrual of benefits. Full details of the schemes and their valuation at the balance sheet date can be found in the financial statements.

Whilst the management of the schemes' assets and the risks of the schemes are the responsibility of the trustees, the risk to the Group is managed through the regular monitoring of the asset valuation and the key economic indicators which influence the valuation of the obligations. In addition, the assets and liabilities of the schemes are considered and modelled alongside those of the Group.

## C.7 Any Other Information

#### Ukraine

The war in Ukraine presents a number of risks for the North Group and to achieving its strategic objectives. A direct impact was felt this year through having to part company with a Member shortly after renewal due to trade sanctions. Whilst other direct impacts have been limited, the greater areas of risk have come in relation to the sanction's environment and more recently the oil price cap which has generated complexity for Members and the NorthStandard Group.

#### NorthStandard Merger

See also sections A and B. The merger between North and Standard Club's took place on the 20 February 2023 so there was no change on the risk profile for the year ended 2023 although it is noted that there were some short-term strategic risks linked to the merger activity that have dissipated following completion.

Looking forward it is noted that the risk profiles and risk-taking attitudes of the two clubs are similar and no significant changes to the nature of risk exposures is expected with the quantum of risk exposures moving proportionally in line with the increased size of the business. Pending the development of a combined capital model, quantification of risk will continue to be undertaken using each club's capital model with an aggregation model used to combine these.

Integration activity is likely to generate some additional operational risk in the short-term but this will be managed through a dedicated IMO and project management team.

# **D** Valuation for Solvency purposes (Audited)

## Basis of Preparation of the Group Solvency II Return

The Group applies the accounting consolidation-based method for preparing the Group solvency return. Unlike the UK GAAP financial statements however, not all of the Group entities as shown in Appendix 2 are included in the Solvency II consolidation. Full consolidation is applied only to insurance and reinsurance subsidiaries.

The other entities in the Group remain on the Solvency II balance sheet as investments – related undertakings including participations; or investments - other.

## D.1 Assets

Assets are recognised and measured for Solvency II purposes consistently with the UK GAAP financial statements. Solvency II asset valuations also follow the UK GAAP financial statements where those financial statements provide a market consistent valuation. The main areas where the financial statements do not provide a market consistent valuation are:

- Investments related undertakings including participations;
- Reinsurance recoverables;
- Deferred acquisition costs; and
- Intangible assets.

The following table sets out the value of the Group's assets at 20 February 2023 and 20 February 2022:

	20 February 2023		20 Februa	iry 2022
	UK GAAP	Solvency II	UK GAAP	Solvency II
	assets	Assets	Assets	Assets
	US\$M	US\$M	US\$M	US\$M
Intangible assets	9.0	-	19.2	-
Land & Buildings and Tangible	19.5	19.3	19.6	20.7
assets				
Investments – related	-	2.0	-	12.0
undertakings including				
participations				
Investments - other	241.7	187.5	258.5	186.3
Reinsurance recoverables	985.8	909.3	1,099.3	1,126.1
Receivables	91.2	43.8	113.3	46.2
Deposits, Cash and cash	197.7	97.9	139.3	79.6
equivalents				
Deferred acquisition costs	8.3	-	6.3	-
Total Assets	1,553.2	1,259.8	1,655.5	1,470.9

The Group's assets are recognised and valued using the following principles:

## **Intangible Assets**

The intangible assets held by the Group (US\$9.0 million; 2022: US\$19.2 million) do not meet the criteria to be included as an asset for Solvency II purposes and therefore no value is attributable to them.

### Land & buildings and tangible assets

Land and buildings and tangible assets are valued for Solvency II purposes on the same basis as the financial statements as those statements are considered to provide a market consistent valuation.

Land and buildings of US\$14.8 million (2022: US\$16.7 million) have been valued by independent valuers within the last three years and included at that revalued amount in the financial statements. This is also the market value of these properties in the Solvency II balance sheet. Alongside direct comparison of the properties with other properties sold in the relevant markets, the valuations have been performed using an investment method approach which involves an assessment of the likely annual rental value of the property which is then translated to a freehold capital value by applying an appropriate investment yield. The sensitivity of this valuation to changes in unobservable inputs is included in the Group's financial statements.

Tangible assets are less material, and are included on the Solvency II balance sheet at their UK GAAP carrying amounts.

The difference between the UK GAAP land and buildings and tangible asset balance and that shown in the Solvency II balance sheet is the result of the differing basis of consolidation applied in their preparation.

#### **Investments – Related Undertakings Including Participations**

All of the Group's undertakings are consolidated in the UK GAAP balance sheet and hence are not included as investments. Insurance undertakings remain consolidated on a Solvency II basis, and so the value of the investments in participations on the Solvency II balance sheet at 20 February 2023 relates to the investment in the brokerage subsidiary (at 20 February 2022 it included brokerage subsidiaries and an investment in SMI, a former insurance subsidiary in the process of being struck-off at the conclusion of a Group restructuring project).

The investment in the brokerage subsidiary is valued based on its cost for UK GAAP purposes but must be replaced by a market consistent valuation for Solvency II purposes. The investment is valued on an UK GAAP equity method, which adjusts the cost of the investments for subsequent movements in reserves. Any goodwill or intangible assets on the subsidiary's own balance sheet is then deducted in arriving at the final Solvency II valuation.

#### **Investments - Other**

This includes the Group's financial investments and the investment in the Hydra NorthStandard Cell ("the Cell").

All of the Group's financial investments are traded on mainstream exchanges and included in the financial statements at fair value, which is consistent with Solvency II valuation requirements. Fair value is determined based on published quotes in an active market. A market is regarded as active if quoted prices are readily available from a broker, dealer, exchange, pricing service, industry group or regulatory agency.

The investment in the Hydra NorthStandard Cell is part of the mechanism through which NorthStandard participates in the International Group pooling agreement, with the Cell reinsuring part of NorthStandard's claims incurred from that participation. The investment is valued using a current replacement cost approach which is an alternative valuation method as set out in the Solvency II regulations. This approach assumes that the service capacity of the asset can be measured as the amount of capital required to establish an alternative asset that could provide an equivalent amount of reinsurance security as the Cell currently provides to NorthStandard. The valuation is therefore based on the excess of the assets of the Cell over its liabilities, both measured on a Solvency II basis. Note that as the investment in the Cell is considered to be a restricted asset (see section E.1 Own Funds), the solvency coverage of the Group is not sensitive to changes in the valuation of the investment to the extent that there is an excess of assets over liabilities in the Cell.

The difference between the UK GAAP and Solvency II amount arises mainly from the fact that the Cell, which contains US\$138.8 million (2022: US\$142.3 million) of financial investments, is not consolidated in the Solvency II balance sheet. This is partially offset by the inclusion of the investment in the Cell itself (US\$55.4 million). In addition, amounts held in a money market fund are included as cash and cash equivalents on the UK GAAP balance sheet, but within investments in collective investments undertakings on the Solvency II balance sheet (US\$29.1 million).

#### **Reinsurance Recoverables**

In the Solvency II balance sheet, the reinsurance recoverables are valued as part of net technical provisions (see D.2 Technical Provisions). Reinsurance recoverables represent amounts recoverable from external reinsurers under the Group's reinsurance programme. The programme consists of excess of loss, stop loss and quota share reinsurance arrangements. In addition, the parent company, NorthStandard, and its subsidiary, North EU, participate in the International Group pooling arrangement, including market reinsurance bought by the pool.

#### Receivables

Some of the receivables on the UK GAAP balance sheet are held by the Cell and the brokerage subsidiary which isn't consolidated on the Solvency II balance sheet. In addition, there are insurance and reinsurance receivables that are included in the future cash flow forecasts for the purposes of calculating Solvency II technical provisions and hence not included as receivables on the Solvency II balance sheet. Adjustments are also made to remove prepayments from the Solvency II balance sheet.

#### Deposits, Cash and Cash Equivalents

Cash and deposits are included in both the UK GAAP financial statements and for Solvency II purposes at their fair value. The difference between the UK GAAP and Solvency II balance sheets is cash held by entities not consolidated on the Solvency II balance sheet. Amounts held in a money market fund are included as cash and cash equivalents on the UK GAAP balance sheet, but within investments in collective investments undertakings on the Solvency II balance sheet (US\$29.1 million).

## **Deferred Acquisition Costs**

Deferred acquisition costs are considered as part of the future cash flow projections used to value the Solvency II technical provisions and are valued at US\$nil on the Solvency II balance sheet.

## D.2 Technical provisions ("TPs")

The following table sets out the value of the Group's net technical provisions at 20 February 2023 and 20 February 2022:

	20 February 2023		20 Februa	20 February 2022	
	UK GAAP	Solvency II TPs	UK GAAP	Solvency II TPs	
	TPs	US\$M	TPs	US\$M	
	US\$M		US\$M		
Gross Technical provisions	1,089.5	905.1	1,198.0	1,096.7	
Reinsurance recoverables	(985.8)	(909.3)	(1,099.3)	(1,126.1)	
Risk margin	n/a	11.1	N/a	13.9	
Net Technical Provisions	103.7	6.9	98.7	(15.5)	

The Group's technical provisions are in relation to business written under two lines of business, being Marine, Aviation and Transport (in relation to P&I, FD&D, Hull & Machinery and War risks underwritten) and Fire and other damage to property (in respect of the Aquaculture risks underwritten). The Group values TPs using the methodology prescribed by the Solvency II Directive and the Regulations made under that Directive. The TPs are made up of a best estimate of the claims, premiums and expense cash flows, which are then discounted to arrive at the necessary provisions. A specific risk margin is then added. The inclusion of future premiums, together with the high levels of reinsurance purchased by the Group, mean that reinsurance recoverables in the technical provisions can be in excess of the gross technical provisions, as was the case in the prior year.

Similarly to the UK GAAP financial statements, there are a number of uncertainties inherent in the calculation of Solvency II technical provisions. The cash flows ultimately required to settle the net technical provisions are sensitive to a number of factors that can only be known for certain at the conclusion of a claim.

#### Claims

Gross and net claims are projected to their ultimate cost using standard actuarial techniques for material classes of business, including chain ladder and Bornhuetter-Ferguson models. Claims cash flows are calculated on a best estimate basis which involves removing the allowance for prudence allowed for in the UK GAAP financial statements.

#### Premiums

Future premiums receivable and reinsurance premiums payable in respect of incepted business are taken from the UK GAAP balance sheet. They are then split between premiums on earned business which is included in the claims provision, and premiums on unearned business which is included in the premiums provision.

### Expenses

Allowance is made for the expenses that will be incurred in managing the run-off of the technical provisions at the balance sheet date. Claims handling, policy administration, depreciation, investment management and an element of overhead expenses are included in the provision. Some of these expenses are additional to those included in the calculation of the claims handling reserve in the UK GAAP financial statements.

### Bound but not Incepted (BBNI) Business

The majority of NorthStandard's insurance business is underwritten with an inception date of 20 February, meaning that at the year-end valuation date there is a significant amount of BBNI business. Provision is made for the future cash flows in relation to this business taking into account premiums, expected claims, and associated expenses expected to be incurred in the management of that business. This BBNI business is not included in the UK GAAP valuation of technical provisions.

### Events not in Data (ENID)

An allowance is made for the fact that the business has potential exposure to claim events that are not typically captured by standard actuarial techniques. Events not in data are modelled based on a number of scenarios, namely i) excess inflation over and above that seen historically and allowed for in our reserving and business planning models; ii) a cyber-attack; and iii) estimating the development of latent claims for an as yet unknown industrial disease, based in part on the development of asbestosis claims historically. No such provision is made in the UK GAAP valuation of technical provisions.

#### **Reinsurer Bad Debt**

The technical provisions include an allowance for reinsurer bad debt at the expected value based on reinsurance amounts outstanding, their duration, and the credit rating of the reinsurance counterparties.

#### **Projected Cash Flows**

Projected cash flows are estimated by applying historical payment patterns to the estimates of ultimate claims, premiums and expenses.

#### Discounting

Projected cash flows are discounted using the Bank of England prescribed risk-free interest rate term structure applicable to each currency for which technical provisions are calculated. UK GAAP technical provisions are not discounted.

### **Risk Margin**

The risk margin represents the estimated cost of capital for an insurer taking on the technical provisions of the Group at the valuation date and running the provisions off to zero. The risk margin is calculated as the sum of the risk margins for each insurance and reinsurance undertaking consolidated in the Solvency II balance sheet. The risk margin for each insurance and reinsurance undertaking is recalculated at the valuation date and one year later on a run-off basis and is then projected forward on the assumption that the SCR runs-off in proportion to the best estimate technical provisions. A cost of capital of 6% is then applied to the SCR at each future date, with the corresponding costs discounted back to the valuation date to reflect the time value of money.

## **D.3 Other liabilities**

The following table sets out the value of the Group's other liabilities at 20 February 2023 and 20 February 2022:

	20 February 2023		20 February 2022	
	UK GAAP Liabilities US\$M	Solvency II Liabilities US\$M	UK GAAP Liabilities US\$M	Solvency II Liabilities US\$M
Payables	133.1	70.3	109.5	84.7
Pension benefit obligations	9.2	9.2	15.7	15.7
Derivative financial instruments	-	0.8	-	0.1
Total other liabilities	142.3	80.3	125.2	100.5

The Group's other liabilities are recognised and valued for Solvency II purposes on the same basis as the UK GAAP financial statements.

Payables on the UK GAAP balance sheet include liabilities held by the Hydra NorthStandard Cell and the brokerage subsidiaries which aren't consolidated on the Solvency II balance sheet. In addition, insurance and reinsurance payables are included in the future cash flow projections used to value technical provisions for Solvency II purposes, and so not included as payables on the Solvency II balance sheet.

The defined benefit pension schemes valuation included in the UK GAAP financial statements is an economic valuation of the net liability of the Group associated with the operation of the schemes. Further information on the valuation of the net obligation is included in the financial statements of the Group. The schemes require the Group to fund future payments to members of the schemes and as such exposes the Group to the risk that the assets held by the schemes are insufficient to meet the schemes' obligations as they fall due for payment. The following table sets out the value and nature of the pension schemes' assets at 20 February 2023 and 20 February 2022:

	20 February 2023 US\$M	20 February 2022 US\$M
Equities	29.6	47.3
Bonds	62.3	115.1
Other	6.3	10.5
Cash	3.1	2.2
Total	101.3	175.1

# **D.4 Alternative Valuation Methods**

Alternative valuation methods as prescribed by the Solvency II regulations are used to value the investment in the Hydra NorthStandard Cell and the land and buildings held by the Group – details are provided in section D.1 Assets.

# D.5 Any Other Information

None.

# **E Capital Management (Audited)**

# E.1 Own Funds

The Group has a simple capital structure. UK GAAP balance sheet reserves comprise only tier 1 items derived from past underwriting and investment surpluses.

In addition to basic own funds, NorthStandard have received PRA approval for a maximum of 50% of the SCR to be met using ancillary own funds ("AOFs"). These are included as tier 2 own funds. AOFs represent an allowance reflecting NorthStandard's ability to make additional premium calls on its members in the event of a shortfall. The amount that can be included is calculated as a percentage of member's P&I premium making an appropriate allowance for default risk, or, if lower, an amount equal to 50% of the SCR. The current approval for AOFs was granted on 2 February 2023 and expires on 20 April 2026. In the event of an additional call, the additional own funds raised would form part of the Group's surplus and be included in tier one capital.

The Group's objective with respect to the management of own funds is to ensure that sufficient resources are available to cover 120% of the SCR at any point in time. The Group uses a five-year planning horizon when managing own funds to ensure this level is maintained at all times.

	20 Feb 2023	20 Feb 2022
	US\$M	US\$M
Income & expenditure account	291.9	290.2
Contingency funds	25.5	38.2
Revaluation reserve	3.9	3.6
Non-controlling interest	-	0.2
Total UK GAAP Resources	321.3	332.2
Solvency II adjustments (including differing basis of consolidation)	(57.9)	(72.3)
Solvency II excess of assets over liabilities	263.4	259.9
Ring fenced funds	(7.2)	(5.2)
Tier 1 own funds	256.2	254.7
Ancillary own funds (Tier 2)	73.8	69.3
Total Solvency II Resources (Own Funds)	330.0	324.0

Solvency II Own Funds at 20 February 2023 and 20 February 2022 are shown in the table below:

The reconciliation reserve consists of the Solvency II excess of assets over liabilities (US\$263.4 million; 2022: US\$259.9 million) less the adjustment for restricted own fund items in respect of ring-fenced funds (US\$(7.2) million; 2022: US\$(5.2) million).

# Solvency II Adjustments

All differences included as Solvency II adjustments relate to the differing basis of consolidation and the valuation differences for assets and liabilities relative to the financial statements as set out in Section D Valuation for Solvency purposes.

## **Capital Transferability**

The capital represented by the investment in Hydra Insurance Company Limited (NorthStandard Cell) is not available to the Group to fully absorb losses on a going-concern basis. An adjustment has been made to Solvency II resources for this ring-fenced capital. The excess of assets over liabilities for the ring-fenced fund is US\$55.4 million, the adjustment of US\$7.2 million represents this excess less the contribution of the ring fenced fund to the SCR of US\$48.2 million.

All of the other assets of the Group are available to meet liabilities as and when they fall due, and therefore the Group has no other restrictions with regard to capital transferability.

# E.2 Solvency Capital Requirement and Minimum Consolidated Group SCR

The following table shows an analysis of the Group's SCR split by risk modules at 20 February 2023 and 20 February 2022:

	20 Feb 2023 US\$M	20 Feb 2022 US\$M
Market risk	77.0	77.9
Counterparty default risk	57.3	42.7
Underwriting risk	15.0	20.6
Diversification	(22.1)	(25.6)
Basic SCR	127.2	115.6
Operational risk	23.6	23.0
Solvency Capital Requirement	150.8	138.6

The slight decrease in market risk is the result of a reduction in spread and currency risk, offset by an increase in concentration risk. The reduction in spread risk is a result of the investment losses on corporate bonds incurred during the year, both in the Group but also in the defined benefit pension schemes of which NorthStandard is the sponsor. The increase in concentration risk derives from an increase in the valuation of the investment in the NorthStandard Hydra Cell given the surplus recorded by that entity in the year.

The reduction in underwriting risk is driven primarily by the Fire and Other Damage to Property line of business, where reserving volumes have reduced as a result of the strategic pause in the year from underwriting Aquaculture business.

An annual assessment of the appropriateness of the standard formula SCR to NorthStandard is carried out. The last review, completed in November 2022, confirmed that the standard formula SCR was appropriate for all risks.

The final amount of the SCR, including the capital add-on, is subject to supervisory assessment.

# Minimum Consolidated Group SCR

The Minimum Consolidated Group SCR is the sum of the MCRs of the insurance and reinsurance undertakings included in the Solvency II consolidation. This is US\$40.6 million as at 20 February 2023.

# Coverage of the SCR and Minimum Consolidated Group SCR

The following tables show the Group's coverage of the SCR and Minimum Consolidated Group SCR.

Coverage of SCR	20 Feb 2023	20 Feb 2022
	US\$M	US\$M
Own funds	330.0	324.0
SCR	150.8	138.6
Coverage	179.2	185.4
% Coverage	219%	234%
Coverage of Minimum Consolidated Group SCR		
Own funds	256.2	254.7
Minimum Consolidated Group SCR	40.6	40.5
Coverage	215.6	214.2
% Coverage	631%	628%

# E.3 Use of the Duration-Based Equity Risk Sub-Module in the Calculation of the SCR

The Group does not use the duration-based equity risk sub-module for the calculation of its SCR.

# E.4 Differences Between the Standard Formula and any Internal Model Used

The Group does not use an internal model to calculate any part of its SCR.

# E.5 Confirmation of Compliance with the SCR & Minimum Consolidated Group SCR

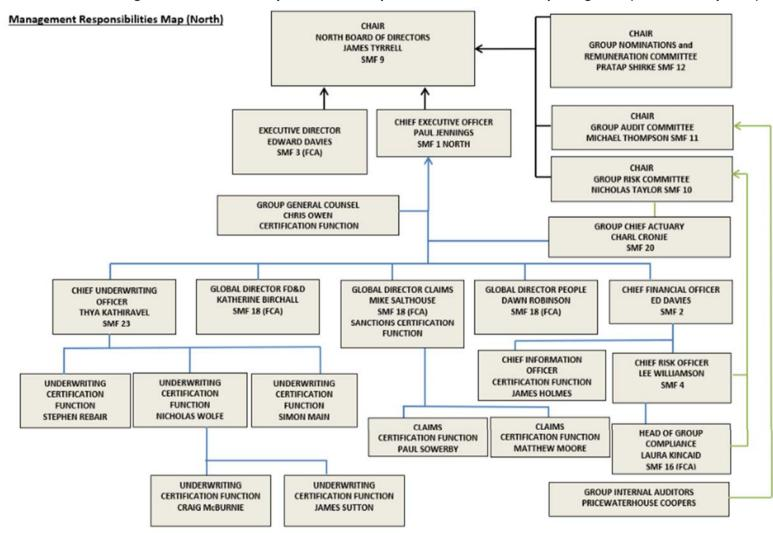
The Group has complied with the SCR and Minimum Consolidated Group SCR throughout the year.

# E.6 Any Other Information

None.

# Appendix 1 – Management Responsibilities Map

Senior Insurance Management Functions & Key Functions – Responsible Individuals and Reporting Lines (at 20 February 2023)



# **Reporting Lines**

Reporting line to Board of Directors
 Primary operational reporting line
 Independent reporting line to Committee

# Кеү

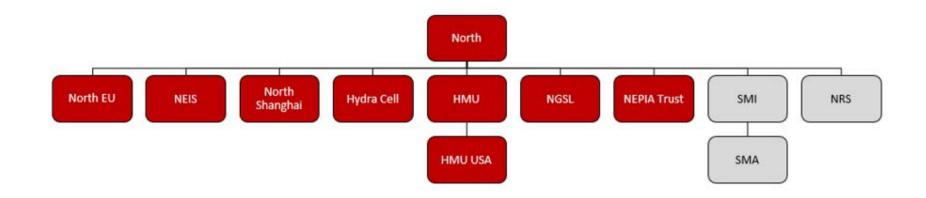
# PRA Senior Management Functions

- SMF 1 Chief Executive Function
- SMF 2 Chief Finance Function
- SMF 4 Chief Risk Function
- SMF 5 Head of Internal Audit Function (Election for outsourcing applied as
- North not considered 'significant')
- SMF 7 Group Entity Senior Insurance Manager Function
- SMF 9 Chairman
- SMF 10 Chair of Risk Committee
- SMF 11 Chair of Audit Committee
- SMF 12 Chair of Remuneration Committee
- SMF 20 Chief Actuary Function
- SMF 23 Chief Underwriting Officer Function

# FCA Senior Management Functions

SMF 3 – Executive Director SMF 16 –Compliance Oversight Function SMF 18 – Other Overall Responsibility Function

# Appendix 2 - Group Structure



Active Dormant

Entity	Full name	Principal Activity	Registered Number	Domicile & LEI Number (if applicable)	Holding Percentage
NORTH STANDARD	NorthStandard Limited	Marine and aquaculture insurance	505456	England XJCO61LLUWTBTNWIXO 53	Group Parent Company
NORTH EU	North of England P&I Designated Activity Company (DAC)(North EU)	Marine and aquaculture insurance	628183	Ireland 635400AADIICESCVBE87	100% North
NEIS	North of England Insurance Services Inc.	Marketing and introduction of US business to North.	7008165	USA	100% North
NORTH SHANGHAI	North of England Marine Consultant (Shanghai) Ltd. Co.	Claims consultancy services for North & North EU	aims consultancy services for North 41000002201611180		100% North
NEPIA TRUST	NEPIA Trust Company Limited	Trustee of Group death in service schemes	03225823	England	100% North
SMI	Sunderland Marine Insurance Company Limited	Dormant. Former marine and aquaculture insurer	00016432	England 549300MOM633ONHV MI67	100% North
NGSL	North Group Services Limited	Employment of Group staff	03922841	England	100% North
HYDRA CELL	Hydra Insurance Company Limited (NorthStandard Segregated Cell)	Segregated cell company involved in International Group reinsurance programme	34834	Bermuda	100% North Cell
HMU	Harlock Murray Underwriting Limited	Coverholder	142398	Canada	100% North
NRS	North Risk Services Limited	Dormant, retained for potential future business development	07277271	England	100% North
HMU USA	Harlock Murray Underwriting LLC	Wholly owned subsidiary of HMU established for licensing purposes in USA	6174509	USA	100% HMU

### **Appendix 3 - Glossary of Terms**

Basic SCR – The SCR before operational risk and capital add-ons

BBNI – Bound but not incepted. Refers to insurance contracts which the business is obliged to enter into where the inception date is after the valuation date

Combined ratio - claims incurred and expenses as a proportion of premiums

CRO - Chief Risk Officer

EIOPA – European Insurance and Occupational Pensions Authority

ENID – Events not in data. Refers to possible future insured events which have not previously occurred

ERM Committee – Enterprise Risk Management Committee

Expense ratio - an expression of expenses as a proportion of premiums

GRC – Group Risk Committee

IAS 19 – The international financial reporting standards for employee benefits, including defined benefit pension schemes

IFRS – International Financial Reporting Standards

IG – International Group of Protection & Indemnity Clubs, of which North is a member

IG Pool – A mechanism for members of the IG to pool their large claims

Loss ratio - an expression of claims incurred as a proportion of premiums

MCR – Minimum Capital Requirement

Minimum Consolidated Group SCR – The Group equivalent of the MCR, being the sum of the MCRs of the individual entities making up the Group.

ORSA - Own Risk and Solvency Assessment

Own Funds - the capital resources available to the Group

QRTs - Quantitative Reporting Templates

Reconciliation reserve - a component of own funds

SCR – Solvency Capital Requirement

SFCR - Solvency Financial Condition Report

SIMF – Senior Insurance Management Function

Standard Formula – the approach applied by the Group to calculate its SCR

# **Appendix 4 - SFCR Quantitative Templates**

- S.05.01.02 Premium, claims & expenses by line of business
- S.05.02.01 Premium, claims & expenses by country
- S.23.01.22 Own funds
- S.25.01.22 Solvency Capital Requirement for undertakings on Standard Formula
- S.32.01.22 Undertakings in the scope of the group

# NorthStandard Limited

Solvency and Financial Condition Report

Disclosures

20 February

(Monetary amounts in USD thousands)

# General information

Participating undertaking name	NorthStandard Limited
Group identification code	XJCO61LLUWTBTNWIXO53
Type of code of group	LEI
Country of the group supervisor	GB
Language of reporting	en
Reporting reference date	20 February 2023
Currency used for reporting	USD
Accounting standards	Local GAAP
Method of Calculation of the group SCR	Standard formula
Method of group solvency calculation	Method 1 is used exclusively
Matching adjustment	No use of matching adjustment
Volatility adjustment	No use of volatility adjustment
Transitional measure on the risk-free interest rate	No use of transitional measure on the risk-free interest rate
Transitional measure on technical provisions	No use of transitional measure on technical provisions

### List of reported templates

S.02.01.02 - Balance sheet

S.05.01.02 - Premiums, claims and expenses by line of business

S.05.02.01 - Premiums, claims and expenses by country

S.23.01.22 - Own Funds

S.25.01.22 - Solvency Capital Requirement - for groups on Standard Formula

S.32.01.22 - Undertakings in the scope of the group

# S.02.01.02 Balance sheet

	Balance sneet	
		Solvency II value
	Assets	C0010
R0030	Intangible assets	
R0040	Deferred tax assets	
R0050	Pension benefit surplus	
R0060	Property, plant & equipment held for own use	19,270
R0070	Investments (other than assets held for index-linked and unit-linked contracts)	189,471
R0080	Property (other than for own use)	0
R0090	Holdings in related undertakings, including participations	2,033
R0100	Equities	55,446
R0110	Equities - listed	
R0120	Equities - unlisted	55,446
R0130	Bonds	0
R0140	Government Bonds	0
R0150	Corporate Bonds	0
R0160	Structured notes	0
R0170	Collateralised securities	0
R0180	Collective Investments Undertakings	131,811
R0190	Derivatives	180
R0200	Deposits other than cash equivalents	0
R0210	Other investments	0
R0220	Assets held for index-linked and unit-linked contracts	
R0230	Loans and mortgages	0
R0240	Loans on policies	0
R0250	Loans and mortgages to individuals	
R0260	Other loans and mortgages	
R0270	Reinsurance recoverables from:	909,273
R0280	Non-life and health similar to non-life	909,273
R0290	Non-life excluding health	909,273
R0300	Health similar to non-life	
R0310	Life and health similar to life, excluding index-linked and unit-linked	0
R0320	Health similar to life	
R0330	Life excluding health and index-linked and unit-linked	
R0340	Life index-linked and unit-linked	
R0350	Deposits to cedants	0
R0360	Insurance and intermediaries receivables	29,428
R0370	Reinsurance receivables	9,402
R0380	Receivables (trade, not insurance)	4,984
R0390	Own shares (held directly)	
R0400	Amounts due in respect of own fund items or initial fund called up but not yet paid in	0
R0410	Cash and cash equivalents	97,911
	Any other assets, not elsewhere shown	
	Total assets	1,259,738

# S.02.01.02 Balance sheet

		Solvency II value
	Liabilities	C0010
R0510	Technical provisions - non-life	916,122
R0520	Technical provisions - non-life (excluding health)	0
R0530	TP calculated as a whole	
R0540	Best Estimate	
R0550	Risk margin	
R0560	Technical provisions - health (similar to non-life)	916,122
R0570	TP calculated as a whole	
R0580	Best Estimate	905,055
R0590	Risk margin	11,067
R0600	Technical provisions - life (excluding index-linked and unit-linked)	0
R0610	Technical provisions - health (similar to life)	0
R0620	TP calculated as a whole	
R0630	Best Estimate	
R0640	Risk margin	
R0650	Technical provisions - life (excluding health and index-linked and unit-linked)	0
R0660	TP calculated as a whole	
R0670	Best Estimate	
R0680	Risk margin	
R0690	Technical provisions - index-linked and unit-linked	0
R0700	TP calculated as a whole	
R0710	Best Estimate	
R0720	Risk margin	
R0740	Contingent liabilities	
R0750	Provisions other than technical provisions	
R0760	Pension benefit obligations	9,223
R0770	Deposits from reinsurers	
R0780	Deferred tax liabilities	
R0790	Derivatives	996
R0800	Debts owed to credit institutions	
R0810	Financial liabilities other than debts owed to credit institutions	
R0820	Insurance & intermediaries payables	25,332
R0830	Reinsurance payables	3,255
R0840	Payables (trade, not insurance)	41,889
R0850	Subordinated liabilities	0
R0860	Subordinated liabilities not in BOF	
R0870	Subordinated liabilities in BOF	0
R0880	Any other liabilities, not elsewhere shown	
R0900	Total liabilities	996,818
R1000	Excess of assets over liabilities	262,920

### S.05.01.02 Premiums, claims and expenses by line of business

### Non-life

	Line of Business for: non-life insurance and reinsurance obligations (direct business and accepted proportional reinsurance)							Line of business for: accepted non-proportional reinsurance									
	Medical expense insurance	Income protection insurance	Workers' compensation insurance	Motor vehicle liability insurance	Other motor insurance	Marine, aviation and transport insurance	Fire and other damage to property insurance	General liability insurance	Credit and suretyship insurance	Legal expenses insurance	Assistance	Misc. financial loss	Health	Casualty	Marine, aviation and transport	Property	Total
I	C0010	C0020	C0030	C0040	C0050	C0060	C0070	C0080	C0090	C0100	C0110	C0120	C0130	C0140	C0150	C0160	C0200
Premiums written																	
R0110 Gross - Direct Business						467,706	-228										467,478
R0120 Gross - Proportional reinsurance accepted						421											421
R0130 Gross - Non-proportional reinsurance accepted																	0
R0140 Reinsurers' share						396,059	-847										395,212
R0200 Net						72,067	619										72,687
Premiums earned																	
R0210 Gross - Direct Business						465,221	4,110										469,330
R0220 Gross - Proportional reinsurance accepted						421											421
R0230 Gross - Non-proportional reinsurance accepted																	0
R0240 Reinsurers' share						391,017	3,102										394,119
R0300 Net						74,624	1,008										75,632
Claims incurred																	
R0310 Gross - Direct Business						288,901	-6,982										281,919
R0320 Gross - Proportional reinsurance accepted						-89											-89
R0330 Gross - Non-proportional reinsurance accepted			·				, i i i i i										0
R0340 Reinsurers' share						235,883	-7,261										228,622
R0400 Net						52,929	279										53,208
Changes in other technical provisions					-							• • • • •					
R0410 Gross - Direct Business																	0
R0420 Gross - Proportional reinsurance accepted																	0
R0430 Gross - Non-proportional reinsurance accepted																	0
R0440 Reinsurers' share																	0
R0500 Net						0	0										0
R0550 Expenses incurred						20,450	317										20,767
R1200 Other expenses		1	1	1	1		5.7		1		1	1					10,868
R1300 Total expenses																	31,635

# S.05.02.01 Premiums, claims and expenses by country

### Non-life

		C0010	C0020	C0030	C0040	C0050	C0060	C0070
		Home Country	•	Fop 5 countries (by amount of gross premi written) - non-life obligations		Top 5 countries (by amount of gross premiums written) - non-life obligations		Total Top 5 and home country
R0010			IE					nome country
		C0080	C0090	C0100	C0110	C0120	C0130	C0140
	Premiums written							
R0110	Gross - Direct Business	274,027	193,451					467,478
R0120	Gross - Proportional reinsurance accepted	421						421
R0130	Gross - Non-proportional reinsurance accepted							0
R0140	Reinsurers' share	213,691	181,520					395,212
R0200	Net	60,756	11,930					72,687
	Premiums earned	· · · ·	· · · · ·					
R0210	Gross - Direct Business	277,791	191,540					469,330
R0220	Gross - Proportional reinsurance accepted	421						421
R0230	Gross - Non-proportional reinsurance accepted							0
R0240	Reinsurers' share	211,252	182,867					394,119
R0300	Net	66,960	8,673					75,632
	Claims incurred							
R0310	Gross - Direct Business	139,836	142,082					281,919
R0320	Gross - Proportional reinsurance accepted	-89						-89
R0330	Gross - Non-proportional reinsurance accepted							0
R0340	Reinsurers' share	98,958	129,664					228,622
R0400	Net	40,790	12,418					53,208
	Changes in other technical provisions							
R0410	Gross - Direct Business							0
R0420	Gross - Proportional reinsurance accepted							0
R0430	Gross - Non-proportional reinsurance accepted							0
R0440	Reinsurers' share							0
R0500	Net	0	0					0
R0550	Expenses incurred	18,812	1,955					20,767
R1200	Other expenses	·	· · ·					10,868
R1300	Total expenses							31,635

### S.23.01.22 Own Funds

Basic own funds before deduction for participations in other financial sector	Total	Tier 1 unrestricted	Tier 1 restricted	Tier 2	Tier 3
	C0010	C0020	C0030	C0040	C0050
R0010 Ordinary share capital (gross of own shares)	0	0		0	
R0020 Non-available called but not paid in ordinary share capital at group level	0				
R0030 Share premium account related to ordinary share capital	0	0		0	
R0040 Initial funds, members' contributions or the equivalent basic own-fund item for mutual and mutual-type undertakings	0	0		0	
R0050 Subordinated mutual member accounts	0		0	0	0
R0060 Non-available subordinated mutual member accounts at group level	0				
R0070 Surplus funds	0	0			
R0080 Non-available surplus funds at group level	0	0			
R0090 Preference shares	0		0	0	0
R0100 Non-available preference shares at group level	0				
R0110 Share premium account related to preference shares	0		0	0	0
R0120 Non-available share premium account related to preference shares at group level	0				
R0130 Reconciliation reserve	255,702	255,702			
R0140 Subordinated liabilities	0		0	0	0
R0150 Non-available subordinated liabilities at group level	0				
R0160 An amount equal to the value of net deferred tax assets	0				0
R0170 The amount equal to the value of net deferred tax assets not available at the group level	0				0
R0180 Other items approved by supervisory authority as basic own funds not specified above	0	0	0	0	0
R0190 Non available own funds related to other own funds items approved by supervisory authority	0				
R0200 Minority interests (if not reported as part of a specific own fund item)	0				
R0210 Non-available minority interests at group level	0				
R0220 Own funds from the financial statements that should not be represented by the reconciliation reserve and do not meet the criteria to be classified as Solvency II own funds		]			
R0230 Deductions for participations in other financial undertakings, including non-regulated undertakings carrying out financial activities	0				
R0240 whereof deducted according to art 228 of the Directive 2009/138/EC	0				
R0250 Deductions for participations where there is non-availability of information (Article 229)	0				

- R0260 Deduction for participations included by using D&A when a combination of methods is used
- R0270 Total of non-available own fund items
- R0280 Total deductions
- R0290 Total basic own funds after deductions

#### Ancillary own funds

- R0300 Unpaid and uncalled ordinary share capital callable on demand
- R0310 Unpaid and uncalled initial funds, members' contributions or the equivalent basic own fund item for mutual and mutual type undertakings, callable on demand
- R0320 Unpaid and uncalled preference shares callable on demand
- R0330 A legally binding commitment to subscribe and pay for subordinated liabilities on demand
- R0340 Letters of credit and guarantees under Article 96(2) of the Directive 2009/138/EC
- R0350 Letters of credit and guarantees other than under Article 96(2) of the Directive 2009/138/EC
- R0360 Supplementary members calls under first subparagraph of Article 96(3) of the Directive 2009/138/EC
- R0370 Supplementary members calls other than under first subparagraph of Article 96(3) of the Directive 2009/138/EC
- R0380 Non available ancillary own funds at group level
- R0390 Other ancillary own funds
- R0400 Total ancillary own funds

### Own funds of other financial sectors

- R0410 Credit Institutions, investment firms, financial institutions, alternative investment fund managers, UCITS management companies
- R0420 Institutions for occupational retirement provision
- R0430 Non regulated entities carrying out financial activities

0				
0				0
0				0
0	0	0	0	0
0				
0				
0				
	1			
0				
0				
0				
0				
0	0	0	0	0
0	0	0	0	0
255,702	255,702	0	0	0
0				
0				
0				
0				
0				
0				
0				
73,800			73,800	

	73,800
0	73,800

0			
0			
0			

0

0

73,800

R0440 Total own funds of other financial sectors

0	0	0	0	0

### S.23.01.22 Own Funds

### Own funds when using the D&A, exclusively or in combination of method 1

R0450 Own funds aggregated when using the D&A and combination of method

- R0460 Own funds aggregated when using the D&A and combination of method net of IGT
- R0520 Total available own funds to meet the consolidated group SCR (excluding own funds from other financial sector and from the undertakings included via D&A )
- R0530 Total available own funds to meet the minimum consolidated group SCR
- R0560 Total eligible own funds to meet the consolidated group SCR (excluding own funds from other financial sector and from the undertakings included via D&A )
- R0570 Total eligible own funds to meet the minimum consolidated group SCR (group)

### R0610 Minimum consolidated Group SCR

- R0650 Ratio of Eligible own funds to Minimum Consolidated Group SCR
- R0660 Total eligible own funds to meet the group SCR (including own funds from other financial sector and from the undertakings included via D&A )
- R0680 Group SCR
- R0690 Ratio of Eligible own funds to group SCR including other financial sectors and the undertakings included via D&A

#### Reconcilliation reserve C0060 R0700 Excess of assets over liabilities 262,920 R0710 Own shares (held directly and indirectly) R0720 Forseeable dividends, distributions and charges R0730 Other basic own fund items 7,218 R0740 Adjustment for restricted own fund items in respect of matching adjustment portfolios and ring fenced funds R0750 Other non available own funds R0760 Reconciliation reserve 255,702 Expected profits R0770 Expected profits included in future premiums (EPIFP) - Life business R0780 Expected profits included in future premiums (EPIFP) - Non- life business 9,352

R0790 Total Expected profits included in future premiums (EPIFP)



0				
0				
329,502	255,702	0	73,800	0
255,702	255,702	0	0	
329,502	255,702	0	73,800	0
255,702	255,702	0	0	
37,600				
680.06%				
329,502	255,702	0	73,800	0
150,843				
218.44%				

9,352

### S.25.01.22 Solvency Capital Requirement - for groups on Standard Formula

		Gross solvency capital requirement	USP	Simplifications	
		C0110	C0090	C0120	
R0010	Market risk	46,388			
R0020	Counterparty default risk	92,239			
R0030	Life underwriting risk	0			
R0040	Health underwriting risk	0			
R0050	Non-life underwriting risk	24,133			
R0060	Diversification	-35,609	USP Key		
R0070	Intangible asset risk	0	1 - Increa	underwriting risk: ase in the amount of	
R0100	Basic Solvency Capital Requirement	127,151	annuity bene 9 - None	fits	
	Calculation of Solvency Capital Requirement	C0100		th underwriting risk: ase in the amount of	
R0130	Operational risk	23,692	annuity		
R0140	Loss-absorbing capacity of technical provisions	0	bene 2 - Stand	fits lard deviation for NSLT	
R0150	Loss-absorbing capacity of deferred taxes	0	health		
R0160	Capital requirement for business operated in accordance with Art. 4 of Directive 2003/41/EC	0	premium risk 3 - Standard deviation for NS		
R0200	Solvency Capital Requirement excluding capital add-on	150,843	health gr	ross nium risk	
R0210	Capital add-ons already set	0	4 - Adjus	tment factor for non-	
R0220	Solvency capital requirement for undertakings under consolidated method	150,843		urance lard deviation for NSLT	
	Other information on SCR		health	ve risk	
R0400	Capital requirement for duration-based equity risk sub-module	0	9 - None		
R0410	Total amount of Notional Solvency Capital Requirements for remaining part	102,665		life underwriting risk:	
R0420	Total amount of Notional Solvency Capital Requirements for ring fenced funds	48,178	4 - Adjus proportio	tment factor for non- onal	
R0430	Total amount of Notional Solvency Capital Requirements for matching adjustment portfolios	0	reins	urance	
R0440	Diversification effects due to RFF nSCR aggregation for article 304	0	prem	lard deviation for non-li nium risk	
R0470	Minimum consolidated group solvency capital requirement	37,600	7 - Stand gross	ard deviation for non-li	
	Information on other entities				
R0500	Capital requirement for other financial sectors (Non-insurance capital requirements)	0			
R0510	Credit institutions, investment firms and financial institutions, alternative investment	0			

R0510	Credit institutions, investment firms and financial institutions, alternative inve
	funds managers, UCITS management companies

R0520 Institutions for occupational retirement provisions

- R0530 Capital requirement for non- regulated entities carrying out financial activities
- R0540 Capital requirement for non-controlled participation requirements
- R0550 Capital requirement for residual undertakings

### Overall SCR

R0560 SCR for undertakings included via D&A

### R0570 Solvency capital requirement

	0
150	843

0

0

0

0

0

### S.32.01.22

### Undertakings in the scope of the group

	Country	Identification code of the undertaking	Type of code of the ID of the undertaking	Legal Name of the undertaking	Type of undertaking	Legal form	Category (mutual/ non mutual)	Supervisory Authority
Row	C0010	C0020	C0030	C0040	C0050	C0060	C0070	C0080
1	GB	XJCO61LLUWTBTNWIXO53	LEI	NorthStandard Limited	Non life insurance undertaking	Company Limited by Guarantee	Mutual	Prudential Regulatory Authority
2	GB	549300MOM633ONHVMI67	LEI	Sunderland Marine Insurance Co Ltd	Non life insurance undertaking	Company Limited by Guarantee	Non- mutual	Prudential Regulatory Authority
3	IE	635400AADIICESCVBE87	LEI	North of England P&I DAC	Non life insurance undertaking	Company	Mutual	Central Bank of Ireland
4	CN	North Shanghai		North of England Marine Consultant (Shanghai) Ltd Co.	Other	Company	Non- mutual	
5	GB	NEPIA Trust	Specific code	NEPIA Trust Company Limited	Other	Company	Non- mutual	
6	CA	нми	Specific code	Harlock Murray Underwriting Limited	Other	Company	Non- mutual	
7	US	HMU USA	Specific code	Harlock Murray Underwriting LLC	Other	Company	Non- mutual	
8	GB	NGS	Specific code	North Group Services Limited	Other	Company	Non- mutual	
9	US	NIS	Specific code	North Insurance Services Limited	Other	Company	Non- mutual	

### S.32.01.22

### Undertakings in the scope of the group

						Criteria of influence					Inclusion in t of Group su		Group solvency calculation
	Country	Identification code of the undertaking	Type of code of the ID of the undertaking	Legal Name of the undertaking	% capital share	% used for the establishment of consolidated accounts	% voting rights	Other criteria	Level of influence	Proportional share used for group solvency calculation	YES/NO	Date of decision if art, 214 is applied	Method used and under method 1, treatment of the undertaking
Row	C0010	C0020	C0030	C0040	C0180	C0190	C0200	C0210	C0220	C0230	C0240	C0250	C0260
1	GB	XJCO61LLUWTBTNWIXO53	LEI	NorthStandard Limited							Included in the scope		Method 1: Full consolidation
2	GB	549300MOM633ONHVMI67	LEI	Sunderland Marine Insurance Co Ltd	100.00%	100.00%	100.00%		Dominant	100.00%	Included in the scope		Method 1: Full consolidation
3	IE	635400AADIICESCVBE87	LEI	North of England P&I DAC	100.00%	100.00%	100.00%		Dominant	100.00%	Included in the scope		Method 1: Full consolidation
4	CN	North Shanghai	Specific code	North of England Marine Consultant (Shanghai) Ltd Co.	100.00%	100.00%	100.00%		Dominant	100.00%	Included in the scope		Method 1: Adjusted equity method
5	GB	NEPIA Trust	Specific code	NEPIA Trust Company Limited	100.00%	100.00%	100.00%		Dominant	100.00%	Included in the scope		Method 1: Adjusted equity method
6	CA	НМИ	Specific code	Harlock Murray Underwriting Limited	100.00%	100.00%	100.00%		Dominant	100.00%	Included in the scope		Method 1: Adjusted equity method
7	US	HMU USA	Specific code	Harlock Murray Underwriting LLC	100.00%	100.00%	100.00%		Dominant	100.00%	Included in the scope		Method 1: Adjusted equity method
8	GB	NGS	Specific code	North Group Services Limited	100.00%	100.00%	100.00%		Dominant	100.00%	Included in the scope		Method 1: Adjusted equity method
9	US	NIS	Specific code	North Insurance Services Limited	100.00%	100.00%	100.00%		Dominant	100.00%	Included in the scope		Method 1: Adjusted equity method



Keep up to date by visiting **north-standard.com** 



@NSMarineIns 🛛 🖥 @NorthSta

@NorthStandardGroup

# NorthStandard

NorthStandard group incorporates entities, branches and offices worldwide and includes the insurance entities detailed below. For further details on our group please visit **north-standard.com**. To identify your insurer within NorthStandard please refer to your policy documents or please contact us.

NorthStandard Limited (No. 505456) is registered in England and also trades as Sunderland Marine. Registered Office: 100 The Quayside, Newcastle upon Tyne, NE1 3DU, UK. Authorised by the Prudential Regulation Authority and regulated by the Financial Conduct Authority and the Prudential Regulation Authority.

North of England P&I Designated Activity Company is registered in Ireland (No. 628183) and also trades as Sunderland Marine. Registered Office: Regus House, Harcourt Centre, Block 4, Harcourt Road, Dublin 2, D02 HW77, Ireland. Regulated by the Central Bank of Ireland (C182370).

The Standard Club Asia Ltd is registered in Singapore with limited liability (No. 199703224R). Registered Office: 140 Cecil Street, #16-03/04 PIL Building, Singapore 069540. Authorised and regulated by the Monetary Authority of Singapore. The Standard Club Asia Ltd (Hong Kong Branch), registered in Hong Kong (No. F0024636), authorised and regulated by the Hong Kong Insurance Authority.

The Standard Club Ireland DAC is registered in Ireland (No. 631911). Registered Office: Fitzwilliam Hall, Fitzwilliam Place, Dublin 2. Authorised and regulated by the Central Bank of Ireland (C182196).

The Standard Club UK Ltd is registered in England (No. 00017864). Registered Office: The Minster Building, 21 Mincing Lane, London, EC3R 7AG. Authorised by the Prudential Regulation Authority and regulated by the Financial Conduct Authority and the Prudential Regulation Authority.