

Index

Approval by the Board of Directors

Report of the External Independent Auditor

Executive Summary

Regulatory requirement

Policy

Review of 2019/20

A Business and Performance

- A.1 Business
- A.2 Underwriting performance
- A.3 Investment performance
- A.4 Performance of other activities
- A.5 Any other information

B System of Governance

- B.1 General information on the system of governance
- B.2 Fit and proper requirements
- B.3 Risk management system including the own risk and solvency assessment
- B.4 Internal control system
- B.5 Internal audit function
- **B.6 Actuarial function**
- **B.7 Outsourcing**
- B.8 Any other information

C Risk Profile

- C.1 Underwriting risk
- C.2 Market risk
- C.3 Credit risk
- C.4 Liquidity risk
- C.5 Operational risk
- C.6 Other material risks
- C.7 Any other information

D Valuation for Solvency Purposes

- D.1 Assets
- D.2 Technical provisions
- D.3 Other liabilities
- D.4 Alternative valuation methods
- D.5 Any other information

E Capital Management

- E.1 Own funds
- E.2 Solvency Capital Requirement and Minimum Consolidated Group SCR
- E.3 Use of the duration-based equity risk sub-module in the calculation of the solvency capital requirement
- E.4 Differences between the standard formula and any internal model used

E.5 Confirmation of compliance with the SCR and Minimum Consolidated Group SCR E.6 Any other information

Appendices

- 1. Group Management Responsibilities e Map
- 2. Group structure
- 3. Glossary of terms
- 4. SFCR Quantitative Templates

Approval by the Board of Directors

We acknowledge our responsibility for preparing the Group Solvency and Financial Condition Report ("SFCR") in all material respects in accordance with the PRA rules and the Solvency II Regulations.

We are satisfied that:

- a) throughout the financial year in question, the Group has complied in all material respects with the requirements of the PRA Rules and the Solvency II Regulations as applicable to the Group; and
- b) it is reasonable to believe that the Group has continued so to comply subsequently and will continue so to comply in future.

On behalf of the Board of Directors

PA Jennings Director

Date: 28 May 2020

Report of the external independent auditor to the Directors of The North of England Protecting and Indemnity Association Limited ('the Company') pursuant to Rule 4.1 (2) of the External Audit Chapter of the PRA Rulebook applicable to Solvency II firms

Report on the Audit of the Relevant Elements of the Group Solvency and Financial Condition Report

Opinion

Except as stated below, we have audited the following documents prepared by The North of England Protecting and Indemnity Association Limited as at 20th February 2020:

- The 'Valuation for solvency purposes' and 'Capital Management' sections of the Group Solvency and Financial Condition Report of The North of England Protecting and Indemnity Association Limited as at 20th February 2020, ('the Narrative Disclosures subject to audit'); and
- Group templates S02.01.02, S23.01.22, S25.01.22, S32.01.22 ('the Templates subject to audit').

The Narrative Disclosures subject to audit and the Templates subject to audit are collectively referred to as the 'Relevant Elements of the Group Solvency and Financial Condition Report'.

We are not required to audit, nor have we audited, and as a consequence do not express an opinion on the Other Information which comprises:

- the 'Business and performance', 'System of governance' and 'Risk profile' sections of the Group Solvency and Financial Condition Report;
- Group templates S05.01.02, S05.02.01;
- the written acknowledgement by the Directors of their responsibilities, including for the preparation of the Group Solvency and Financial Condition Report ('the Responsibility Statement').

To the extent the information subject to audit in the relevant elements of the Solvency and Financial Condition Report includes amounts that are totals, sub-totals or calculations derived from the Other Information, we have relied without verification on the Other Information.

In our opinion, the information subject to audit in the Relevant Elements of the Group Solvency and Financial Condition Report of North of England Protecting & Indemnity Association Limited as at 20 February 2020 is prepared, in all material respects, in accordance with the financial reporting provisions of the PRA Rules and Solvency II regulations on which they are based, as modified by relevant supervisory modifications, and as supplemented by supervisory approvals and determinations.

Basis for opinion

We conducted our audit in accordance with International Standards on Auditing (UK) (ISAs (UK)) including ISA (UK) 800 and ISA (UK) 805, and applicable law. Our responsibilities under those standards are further described in the *Auditor's Responsibilities for the Audit of the Relevant Elements of the Group Solvency and Financial Condition Report* section of our report. We are independent of the North of England Protecting and Indemnity Association Limited in accordance with the ethical requirements that are relevant to our audit of the Group Solvency and Financial Condition Report in the UK, including the FRC's Ethical Standard as applied to public interest entities, and we have fulfilled our other ethical responsibilities in accordance with these requirements. We

believe that the audit evidence we have obtained is sufficient and appropriate to provide a basis for our opinion.

Emphasis of Matter - special purpose basis of accounting

We draw attention to the 'Valuation for solvency purposes' and 'Capital sections of the Group Solvency and Financial Condition Report, which describe the basis of accounting. The Group Solvency and Financial Condition Report is prepared in compliance with the financial reporting provisions of the PRA Rules and Solvency II regulations, and therefore in accordance with a special purpose financial reporting framework. The Group Solvency and Financial Condition Report is required to be published, and intended users include but are not limited to the Prudential Regulation Authority. As a result, the Group Solvency and Financial Condition Report may not be suitable for another purpose. Our opinion is not modified in respect of this matter.

Going Concern

The Directors have prepared the Group Solvency and Financial Condition Report on the going concern basis as they do not intend to liquidate the Company or the Group or to cease their operations, and as they have concluded that the Company's and the Group's financial position means that this is realistic. They have also concluded that there are no material uncertainties that could have cast significant doubt over their ability to continue as a going concern for at least a year from the date of approval of the Group Solvency and Financial Condition Report ("the going concern period").

We are required to report to you if we have concluded that the use of the going concern basis of accounting is inappropriate or there is an undisclosed material uncertainty that may cast significant doubt over the use of that basis for a period of at least a year from the date of approval of the Group Solvency and Financial Condition Report. In our evaluation of the Directors' conclusions, we considered the inherent risks to the Company's and Group's business model and analysed how those risks might affect the Company's and Group's financial resources or ability to continue operations over the going concern period. We have nothing to report in these respects.

However, as we cannot predict all future events or conditions and as subsequent events may result in outcomes that are inconsistent with judgements that were reasonable at the time they were made, the absence of reference to a material uncertainty in this auditor's report is not a guarantee that the Company or Group will continue in operation.

Other information

The Directors are responsible for the Other Information.

Our opinion on the Relevant Elements of the Group Solvency and Financial Condition Report does not cover the Other Information and, accordingly, we do not express an audit opinion or any form of assurance conclusion thereon.

In connection with our audit of the Group Solvency and Financial Condition Report, our responsibility is to read the Other Information and, in doing so, consider whether the Other Information is materially inconsistent with the Relevant Elements of the Group Solvency and Financial Condition Report, or our knowledge obtained in the audit, or otherwise appears to be materially misstated. If we identify such material inconsistencies or apparent material misstatements, we are required to determine whether there is a material misstatement in the Relevant Elements of the Group Solvency and Financial Condition Report or a material misstatement of the Other Information. If, based on the work we have performed, we conclude that there is a

material misstatement of this other information, we are required to report that fact. We have nothing to report in this regard.

Responsibilities of Directors for the Group Solvency and Financial Condition Report

The Directors are responsible for the preparation of the Group Solvency and Financial Condition Report in accordance with the financial reporting provisions of the PRA rules and Solvency II regulations.

The Directors are also responsible for such internal control as they determine is necessary to enable the preparation of a Group Solvency and Financial Condition Report that is free from material misstatement, whether due to fraud or error; assessing the company's ability to continue as a going concern, disclosing, as applicable, matters related to going concern; and using the going concern basis of accounting unless they either intend to liquidate the company or to cease operations, or have no realistic alternative but to do so.

Auditor's Responsibilities for the Audit of the Relevant Elements of the Group Solvency and Financial Condition Report

It is our responsibility to form an independent opinion as to whether the Relevant Elements of the Group Solvency and Financial Condition Report are prepared, in all material respects, with financial reporting provisions of the PRA Rules and Solvency II regulations on which it they based, as modified by relevant supervisory modifications, and as supplemented by supervisory approvals and determinations.

Our objectives are to obtain reasonable assurance about whether the Relevant Elements of the Group Solvency and Financial Condition Report are free from material misstatement, whether due to fraud or error, and to issue an auditor's report that includes our opinion. Reasonable assurance is a high level of assurance, but it is not a guarantee that an audit conducted in accordance with ISAs (UK) will always detect a material misstatement when it exists. Misstatements can arise from fraud or error and are considered material if, individually or in the aggregate, they could reasonably be expected to influence the decision making or the judgement of the users taken on the basis of the Group Solvency and Financial Condition Report.

A further description of our responsibilities for the audit of the financial statements is located on the Financial Reporting Council's website at: www.frc.org.uk/auditorsresponsibilities

Report on Other Legal and Regulatory Requirements

Sectoral Information

In our opinion, in accordance with Rule 4.2 of the External Audit Part of the PRA Rulebook for Solvency II firms, the **sectoral information** has been properly compiled in accordance with the PRA rules and EU instruments relating to that undertaking from information provided by members of the group and the relevant insurance group undertaking.

Other Information

In accordance with Rule 4.1 (3) of the External Audit Part of the PRA Rulebook for Solvency II firms we are also required to consider whether the Other Information is materially inconsistent with our knowledge obtained in the audit of the North of England Protecting and Indemnity Association Limited's statutory financial statements. If, based on the work we have performed, we conclude that there is a material misstatement of this other information, we are required to report that fact. We have nothing to report in this regard.

The purpose of our audit work and to whom we owe our responsibilities

This report of the external auditor is made solely to the company's directors, as its governing body, in accordance with the requirement in Rule 4.1(2) of the External Audit Part of the PRA Rulebook for Solvency II firms and the terms of our engagement. We acknowledge that the directors are required to submit the report to the PRA, to enable the PRA to verify that an auditor's report has been commissioned by the company's directors and issued in accordance with the requirement set out in Rule 4.1(2) of the External Audit Part of the PRA Rulebook for Solvency II firms and to facilitate the discharge by the PRA of its regulatory functions in respect of the company, conferred on the PRA by or under the Financial Services and Markets Act 2000.

Our audit has been undertaken so that we might state to the company's directors those matters we are required to state to them in an auditor's report issued pursuant to Rule 4.1(2) and for no other purpose. To the fullest extent permitted by law, we do not accept or assume responsibility to anyone other than the company through its governing body, for our audit, for this report, or for the opinions we have formed.

Jessica Katsouris (Senior Statutory Auditor)

for and on behalf of KPMG LLP

Chartered Accountants Quayside House, 110 Quayside Newcastle upon Tyne NE1 3DX

Date: 28 May 2020

Appendix – relevant elements of the Group Solvency and Financial Condition Report that are not subject to audit

Group standard formula

The Relevant Elements of the Group Solvency and Financial Condition Report that are not subject to audit comprise:

- The following elements of Group template S.22.01.22
 - Column C0030 Impact of transitional measures on technical provisions
- The following elements of Group template S.23.01.22
 - Rows R0410 to R0440 Own funds of other financial sectors
- The following elements of Group template S.25.01.22
 - Rows R0500 to R0530 Capital requirement for other financial sectors (Non-insurance capital requirements)
- Elements of the Narrative Disclosures subject to audit identified as 'unaudited'.

Executive Summary

This Directors present the Solvency Financial Condition Report ("SFCR") for the Group headed by North of England Protecting & Indemnity Association Ltd ("North" or "the company"), based on the financial position of the Group as at 20 February 2020.

Regulatory Requirement

The Group's headquarters are in the United Kingdom. Within the United Kingdom, the company is authorised by the Prudential Regulation Authority (PRA) and dual regulated by the PRA and the Financial Conduct Authority (FCA). Both the PRA and the FCA operate a risk-based approach to supervision, which places emphasis on the need for regulated firms to have in place robust risk management frameworks. The PRA's general objective is to promote the safety and soundness of the firms it regulates and is the company's lead regulator. The FCA is the company's conduct regulator.

North is required to produce a Solvency & Financial Condition Report (SFCR) on a Group basis by the PRA Rulebook, SII Firms/Reporting/Parts 3 to 6.

Contact details for the PRA and the FCA can be found on their respective websites:

www.bankofengland.co.uk/pra

www.fca.org.uk

The Group's external auditor is

KPMG LLP Quayside House 110 the Quayside Newcastle upon Tyne NE1 3DX

Policy

The Group is required by Part 6.1 of the Reporting Rules to have appropriate systems and structures in place to fulfil the requirements for the SFCR and a written policy in place to ensure the appropriateness of the information enclosed.

The Group maintains a Group Reporting and Public Disclosure Policy which captures the SFCR. This is reviewed annually and was last approved in May 2020.

Review of 2019/20

2019 was another positive year with North delivering further strategic progress and culminating in a successful renewal, underpinned by a strong financial performance. The Group's surplus after tax was US\$18.8 million driven by an underwriting surplus of US\$5.0 million and investment income of US\$10.5 million.

Overall the P&I sector has seen the dilution of premium rates over the last five years. A nil general increase declared for the 2019 policy year together with the effects of churn and a reduction in IG reinsurance costs passed onto Members has resulted in a reduction of premium for Mutual P&I business despite a growth in tonnage at renewal. Premiums by FD&D increased given tonnage added at the February 2019 renewal, whilst additional war risk premiums charged where vessels are operating in areas of perceived enhanced risk contributed to an increase of war premium.

Non-mutual premium increased in the year reflecting the growth ambitions of the Group in this area including the launch of the fixed premium P&I product during the year and a return to growth for the SMI business lines having restructured that business to focus on core underwriting over the past few years.

The 2019 policy year saw an increase in both the number and the retained values of claims compared to the same stage of development for the 2018 policy year, and has produced a greater number of large claims (over US\$1 million) for North. Whilst the number of incidents reported across all clubs involved in the International Group pool is consistent with the prior policy year at the same stage of development, the value has increased significantly. This is where our strong reinsurance relationships demonstrate their value and we are protected against adverse outcomes across our own retained and International Group pool claims.

Since the conclusion of our financial year the World Health Organisation declared the outbreak of Covid-19 as a pandemic. North's primary concern from the Covid-19 pandemic is for the health and wellbeing of all those associated with the Club. The Group has been following the applicable guidance in all the global locations in which it operates in terms of employees working from home, and is confident after a period of operating under these conditions that its operations can continue indefinitely without access to its usual office locations. North continues to serve its Members and policyholders on a business as usual basis.

North underwrites primarily P&I insurance for commercial ocean-going shipping. The health of the sector generally tracks global economic activity which has been severely disrupted by the Covid-19 pandemic. We have seen a downturn in freight markets as a result of the outbreak, with dry bulk and containership markets particularly adversely affected. The tanker markets have been more resilient to date given the fall in oil prices, but are likely to also suffer from slowing global industrial production as the pandemic endures. The reduction in economic activity is likely to result in reduced claims activity, which is favourable, but may also reduce the ability of our Members and policyholders to meet their payment obligations to the Group. North's growth strategy over the last ten years has been to have strong relationships with financially resilient shipowners in each sector, and this, together with the insurance cessation provisions for non-payment of any obligation due to the Group mitigates this increased credit risk.

The pandemic has led to significant investment market turbulence. The investment strategy employed by the Group is to invest in highly liquid, short-term Government and investment grade corporate credit instruments matched by currency and duration to its claim obligations, in order to ensure sufficient liquidity to meet those claims obligations as they become due. We have not seen significant volatility in the valuation of the Group's financial investments as a result of the pandemic to date. Up until the date of approval of this SFCR, there has not been a significant movement in the Group's solvency coverage compared to that disclosed in section E.

A Business and Performance (Unaudited)

A.1 Business

Principal Activities

The principal activities of the Group are the insurance and reinsurance of marine Protection & Indemnity ("P&I"), Freight, Demurrage & Defence ("FD&D") and War Risks on behalf of Members. The company also underwrites Hull, P&I, Personal Accident and Aquaculture business for its policyholders. North principally operates from its head office in Newcastle upon Tyne but also has subsidiary or branch offices in China (Hong Kong and Shanghai), Greece, Singapore, Japan, USA, Ireland, Australia, New Zealand, Canada and the Netherlands.

The principal activities of the Group's subsidiaries are marine insurance and insurance broking.

Strategy

North's purpose is to enable our Members to trade with confidence, and North's vision statement is to be the Club of choice. The Directors have developed four strategic goals to further the vision over the next five years as follows:

- Increase our mutual and diversified income
- Be a leader in all our key service and product areas
- Build our financial strength and standing in the International Group
- Empower our people to develop, and connect responsibly with our communities and the environment.

Key Performance Indicators ("KPIs") have been identified against which management report to the Board on a regular basis to monitor the achievement of these strategic goals.

Business Performance

The Group's key financial and other performance indicators were as follows:

	2020 US\$M	2019 US\$M
Gross written premiums	357.4	339.6
Surplus after tax	18.8	17.5
Free reserves (total accumulated surplus)	249.3	248.5

A.2 Underwriting Performance

North underwrites primarily P&I insurance for commercial ocean-going shipping. The health of the sector generally tracks economic activity, and overall the P&I sector has seen the dilution of premium rates over the last five years. We reported last year that we anticipated a premium adjustment in the market would be necessary to ensure clubs continue to underwrite responsibly, and North declared a 7.5% general increase for the 2020 policy year renewal (2020/21 financial year) in line with this approach.

Written premium increased from US\$339.6 million in 2019 to US\$357.4 million in 2020.

Premium written by business segment is as follows:

	2019	2019
	US\$M	US\$M
P & I	267.7	269.7
FD & D	21.2	20.1
War	1.2	0.1
Fixed Premium	67.3	49.7
	357.4	339.6

Overall the P&I sector has seen the dilution of premium rates over the last five years. A nil general increase declared for the 2019 policy year together with the effects of churn and a reduction in IG reinsurance costs passed onto Members has resulted in a reduction of premium for the Mutual P&I business of US\$2.0 million despite a growth in tonnage at renewal.

Premiums for FD&D increased by US\$1.1 million given tonnage added at the February 2019 renewal, whilst additional war risk premiums charged where vessels are operating in areas of perceived enhanced risk contributed to an increase of war premium by US\$1.1 million.

Non-mutual premium increased by US\$17.6 million from US\$49.7 million to US\$67.3 million. This reflects the growth ambitions of the Group in this area including the launch of the fixed premium P&I product during the year and a return to growth for the SMI business lines (Hull, P&I and Aquaculture) having restructured the business acquired to focus on core underwriting and divest of unprofitable business lines and geographies over the past few years.

The 2019 policy year saw an increase in both the number and the retained values of claims compared to the same stage of development for the 2018 policy year, and has produced a greater number of large claims (over US\$1 million) for North. Whilst the number of incidents reported across all clubs involved in the International Group pool is consistent with the prior policy year at the same stage of development, the value has increased significantly. This is where our strong reinsurance relationships demonstrate their value and we are protected against adverse outcomes across our own retained and International Group pool claims. Gross claims incurred have increased from US\$318.4 million to US\$821.2 million, whereas net claims incurred have remained relatively stable at US\$60.8 million this year compared to US\$61.9 million in the prior year.

Total expenses, comprising net insurance claims, operating expenses and reinsurance commissions, have reduced slightly in the current year from US\$65.9 million to US\$62.9 million.

A.3 Investment Performance

The Group's investment assets contributed income of US\$9.2 million in the year and there was a gain of US\$1.3 million on the Group's derivative hedging arrangements. The derivative contracts in place provide certainty for the Group where the majority of income is in US Dollars but a large proportion of administrative expenses, including staff costs, are incurred in Sterling.

A.4 Performance of Other Activities

The total accumulated surplus attributable to members increased from US\$248.5 million at 20 February 2019 to US\$249.3 million at 20 February 2020. The increase arises from the surplus after tax for the year (US\$18.8 million) and the revaluation of a property owned by the Group (US\$0.7 million), offset by foreign exchange losses (US\$2.5 million) and remeasurement losses on the Group's defined benefit pension plans (US\$16.1 million).

A.5 Any Other Information

None.

B System of Governance (Unaudited)

B.1 General Information on the System of Governance

The Directors are collectively responsible for the long-term success of the Group, setting the strategic aims and ensuring that obligations to Members and others are understood and met.

The Board of Directors is responsible for directing the affairs of the Group in compliance with statutory and regulatory requirements. The Board consists of seven to nine Member Directors, up to two Executive Directors and up to five Independent Directors. The Directors have a Nominations Committee, which evaluates the performance of the Directors and proposes new Directors. There is also a Remuneration Committee, which determines the Group Remuneration Policy including the policy for remuneration of the Executive and Non-Executive Directors.

The Members Board provides a forum for Members to play an enhanced role in the governance of the Group. It has separate committees to consider matters relating to the P&I Class and FD&D Class and an Elections Committee which considers appointments to the Members Board.

The Members Board has the power to nominate Directors. Any Director so appointed may serve until the next annual general meeting, when they must retire and may offer themselves for reappointment by the Members.

The system of governance adopted is considered appropriate for the nature, scale and complexity of the risk inherent in the business.

B.2 Fit and Proper Requirements

The Group has a policy which is owned by the Group Nominations Committee and is reviewed annually. The policy requires that prior to approving the appointment of any candidate as a Responsible Person, the Board of Directors must take appropriate steps to ensure that the candidate is fit and proper to perform the relevant role or function. This assessment includes, but is not limited to, confirmation that the candidate:

- Has the appropriate personal characteristics;
- Possesses the required level of competence, knowledge and experience;
- Has the relevant qualifications; and
- Has undergone or is undergoing all training required to perform the role or function effectively and in accordance with all relevant requirements.

The policy also sets out that the Board of Directors must review and confirm annually whether the Responsible Persons meet, and continue to meet, the applicable requirements.

The goals pursued by this policy are to:

- Ensure that Group undertakings comply with all applicable laws, regulations and prudential standards ("Requirements") relating to the fitness and propriety of persons who effectively run and/or perform a key or designated function for that undertaking ("Responsible Persons");
- Clearly describe the procedure for assessing the fitness and propriety of Responsible Persons, both when being considered for the specific position and on an on-going basis;
- Clearly describe the situations that give rise to a re-assessment of applicable Requirements:
- Clearly describe the Group's procedure and internal standards for assessing the skills,

knowledge, expertise and personal integrity of other relevant personnel not subject to Requirements, both when being considered for the specific position and on an on-going basis.

The Head of Group Compliance is responsible for monitoring all Requirements on an on-going basis in order to identify any matters which necessitate the Requirements to be reassessed and updates the North Company Secretary as appropriate. The Requirements shall be reassessed in the event of the following:

- any change or proposed change to the relevant laws, regulations and prudential standards in any jurisdiction where any Group undertaking conducts business;
- a Group undertaking commencing or proposing to conduct business in any jurisdiction where it does not currently do so.

This policy is reviewed on an annual basis by the North Company Secretary and upon notification of any change or proposed change noted above.

Approved Persons

North Group maintains a Management Responsibilities Map (Appendix 1), setting out details of all approved persons.

This map includes the regulatory structure of the Group and identifies the reporting lines applicable to all approved persons.

B.3 Risk Management System Including the Own Risk and Solvency Assessment (ORSA)

Risk Culture

The Group's aim is to embed a strong culture of risk management at all levels within the organisation, so that all members of staff understand their role and its relationship to risk management. The Risk and Compliance department engages throughout the business to ensure that the risk management and ORSA framework are understood at all levels.

Board Oversight of Risk Management

The Board is responsible for setting strategy – including target capital coverage – and for establishing risk appetite which is expressed in the Board's risk appetite statements. The Board is also responsible for putting in place systems of governance around risk management and has ownership of the ORSA framework and documentation.

Group Risk Committee

The Board has established a Group Risk Committee ("GRC") to which it has delegated key responsibilities within the ORSA framework. The scope of the GRC's responsibilities is group-wide and includes the following key areas:

Governance: Oversee the integration of risk management across the Group and ensure the framework is aligned with its strategic objectives. Review the risk management framework including its documentation and related policies and procedures.

Regulatory: Review the Group's regulatory position, the outcome from regulatory assessments, regulatory breaches and mitigating actions or responses.

Risk appetite: Review and make recommendations in respect of risk appetite.

Risk policies: Review the Group's risk policies and policies in respect of compliance with legal obligations.

Risk identification, measurement, control and reporting: Oversee the production and maintenance of Risk Registers and assess the appropriateness of risk management controls including controls over illegal acts. Set appropriate risk triggers, monitor and review risk reporting against triggers and review mitigating actions for reporting exceptions. Review risk profiles against the Board's risk appetite.

Investment risk: Oversight of investment risk including compliance with the Board's agreed appetite for investment risk and ensuring that investment management and decisions are within the framework agreed by the Board for managing investment risk including market and counterparty risks.

Capital management : Review the method of assessment of capital requirements and the outputs of those processes.

Stress tests and reverse stress tests: Review stress tests and reverse stress tests and assess their adequacy and effectiveness in testing the robustness of the Group's business model.

ORSA assessment: Review ORSA documentation, assess its adequacy and effectiveness in capturing the ORSA system and its outputs and assess its compliance with regulatory requirements.

Enterprise Risk Management Committee

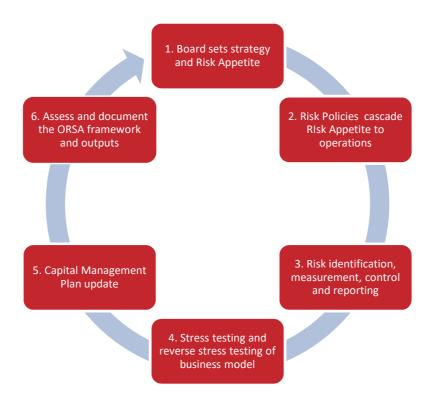
In order to ensure that sound risk management principles and practices are embedded within the business, management have formed an Enterprise Risk Management committee ("ERM committee"). This committee meets at least three times each year and its responsibilities broadly follow those of the GRC but at a more granular management level. This committee is chaired by North's Chief Risk Officer ("CRO").

Reserving Committee

The Reserving Committee is a management committee chaired by the Group's Actuary. This committee meets at least four times each year and includes representatives from key functional areas of claims and underwriting as well as the Chief Actuaries for both the UK and Ireland, the CEO of North EU and the Chief Financial Officer. The committee's responsibilities are to review, challenge and develop the process for arriving at the Group's reserving and technical provisions and the results thereof.

Risk Management Framework

The risk management framework has been developed over several years and is summarised below. The process operates as a feedback loop and reflects the requirement to reconsider strategy and risk appetite in view of risk assessment, results and capital requirements. Each step in the cycle may be iterative and may be revisited as a result of the outputs of subsequent steps.



The core elements of the steps above are as follows:

Core Element	Description
Board sets strategy and risk appetite	Quantitative parameters set for each primary category of risk – underwriting, market and operational.
	A total I risk limit set as an absolute amount at a 1 in 20 year probability.
	Target capital coverage established as a range by reference to the overall risk limit.
Risk policies cascade risk	Set out the operational response to the Board's risk appetite for
appetite to operations	risk within underwriting, reinsurance, investment, operations and
	capital management.
	Establish documentary link between risk appetite and operational
	processes and procedures.
	Separate policies to support other areas of internal governance covering internal audit, valuation of assets and liabilities, remuneration and outsourcing.
Risk identification,	Risk register
measurement, control and	Central repositories for all risks identified by the Group.
reporting	Constructed on the basis of "key" risks comprising of sub-risks and
	risk components. Risk owners assigned responsibility for each key
	risk.
	Key controls identified for all risks with the accepted risk treatment (prevent, mitigate or accept).

	Emerging risk protocol Process for risk identification by anybody within the organisation.
	Assessment of potential impact, mitigation in place or required and changes required to the risk register.
	Risk tolerance and reporting indicators Risk indicators are assigned to each risk and sub-components as agreed with risk owners and reported on quarterly by owners to the ERM Committee.
	Risk profile Calculation performed independently of risk owners to provide segregation in the process. Variety of actuarial (statistical or mathematical) and practical techniques employed.
	Correlation applied between risks and risk categories to reach overall assessment.
	Assessment at a 1 in 20 year probability represents the position against the Board's stated risk appetite.
Stress testing and reverse stress testing of business model	Use a blend of scenarios identified by the Risk function, the Board or the GRC and those set by regulators.
	Stress tests assess the impact of adverse scenarios on the Group's business model. Reverse stress tests ascertain the circumstance which could cause the business model of the Group to fail.
Capital management plan update	Performed for each separate business unit on a commercial basis and for each relevant jurisdiction on a regulatory basis.
	Outputs are forecast free reserves, regulatory capital (own funds or local equivalents), minimum and solvency capital requirements (or local equivalents) and rating agency capital calculations.
Assess and document the ORSA framework and outputs	Brings together all of the features above and documents status of current risk position and flow through strategy, risk appetite and risk management framework.

ORSA

The Group has in place an ORSA policy. The purpose of this policy is to set out the processes and methodologies for carrying out the ORSA.

Each ORSA process takes place as part of the group's annual strategic and capital management cycle. Overall responsibility for oversight of the process rests with the CRO. Final review, approval and sign-off is undertaken by the ERM committee, the GRC and the Board itself.

The numeric element of the ORSA process begins its cycle following the Board's approval of the updated business plan in November, with an updated ORSA report presented to the February Board meeting.

The timeframe over which any ORSA specifically applies is for the following 12 months, plus the period covered by the business plan.

B.4 Internal Control System

The Group has a robust system of internal controls which is designed to provide reasonable assurance that its financial reporting is reliable, it is compliant with applicable laws and regulations and its operations are effectively controlled. The directors are ultimately responsible for overseeing and maintaining the adequacy and effectiveness of the risk management and internal control systems. In practice, the oversight and management of these systems necessarily involves Board committees, members of senior management and the risk, finance and compliance teams.

Internal controls are documented in the Group's policies and procedure manuals, covering all areas required by Solvency II and all core areas of operation. They are also summarised in the risk register, which ensures they are appropriate for use in managing the risks faced by the Group to within the documented risk appetite.

The key elements of the Group's internal control framework are:

Corporate governance – sets out how people and committees are organised and managed to support strategic and operational objectives.

Planning and budget process – supports the implementation and monitoring of corporate strategy.

Risk management – facilitates identification, assessment, mitigation and reporting of risk.

Compliance – monitors compliance with legal and regulatory requirements, identifies and monitors the control of legal and regulatory risks.

Control policies and processes – govern the management, control and oversight of key risks.

Information and communication – used to assess whether the components of control are present and functioning, identifies control deficiencies to those responsible for taking corrective action.

Assurance – reporting on the effectiveness of internal controls.

Risk and Compliance Functions

The CRO leads the Risk and Compliance Department and formally reports to the GRC at least three times each year. The CRO has a direct and independent line of contact to the GRC at any time.

Key activities undertaken by the Group's Risk and Compliance functions are summarised as follows:

• Assess relevant risks and controls • Determine applicable requirements **Identifying & Assessing** • Make initial assessment of risk valuation and Monitor policies and procedures and compliance • Liaising with other internal control functions to **Monitoring & testing** ensure co-ordinated approach • Monitoring of risk valuations and risk triggers compared to set limits Stress testing and risk scenario analysis Provision of relevant advice and training **Advising (Including** • Interaction with worldwide regulators Regulatory) • Proposals for risk appetite and tolerance limits • Reporting on activities to relevant Board committees Reporting and, ultimately, the Board.

B.5 Internal Audit Function (Outsourced)

The Group outsources its Internal Audit function to PricewaterhouseCoopers. The relationship is governed by a detailed engagement letter, charter and plan. The scope of the internal audit programme is to determine whether the group's risk management, control and governance processes, as designed and represented by management, are adequate and functioning in a manner to ensure that:

- Risks are appropriately identified and managed;
- Interaction with the various governance groups occurs as needed;
- Significant financial, managerial and operating information is accurate, reliable and timely;
- Employees' actions are in compliance with policies, standards, procedures and applicable laws and regulations;
- Resources are acquired economically, used efficiently and adequately protected;
- Programs, plans and objectives are achieved;
- Quality and continuous improvement are fostered in the Group's control process;
- Significant legislative or regulatory issues impacting the Group are recognised and addressed properly; and
- Consistency of standards and approach across the various elements and companies within the Group.

In addition, the Internal Audit function can be asked by the business, the second line of defence or the Board to carry out specific one-off tasks where its knowledge and expertise can be utilised without compromising its independence. All internal audit work results, including one-off tasks, are reported to the Group Audit Committee.

Independence and objectivity from the activities that Internal Audit reviews is achieved by ensuring that:

- There is a direct line of reporting to the Group Audit Committee;
- All internal audit activities are free of influence from anyone in the organisation, including matters of audit selection, scope, procedures, frequency, timing or report content;
- Members of the Internal Audit function are able to meet with the Group Audit Committee on request of the Board or Group Audit Committee;
- The function has the necessary skills and resources required to deliver the internal audit plan;
- Internal Audit has the authority to audit all parts of the business; and
- Internal Audit has full and complete access to all information, records, facilities and personnel relevant to the performance of an audit.

B.6 Actuarial Function (Outsourced)

The Actuarial Function is outsourced to ensure appropriate levels of technical resource and expertise are available to the Group at all times. The outsourcing provider is Lane Clark & Peacock.

The outsourcing provider provides a Chief Actuary, as defined by PRA rules. This appointment is approved by the Board and subject to review, on an on-going basis, in accordance with the Group's policy and procedures concerning the fitness and propriety of regulated function holders.

The Actuarial Function is independent of other functions and, because it is outsourced, is constituted by persons who have a sufficient level of independence from the Group's senior management team. The Actuarial Function is appointed by, and reports to, the GRC.

The key areas of responsibility for the Actuarial Function include:

Technical provisions: Co-ordinating the calculation, ensuring the appropriateness of methods, assumptions, data and models used, and informing the Board of the reliability and adequacy of the calculation.

Expressing an opinion on the overall underwriting policy: This includes an assessment of the sufficiency of premiums, underwriting policies and processes, profitability and volatility within underwriting and pricing models.

Expressing an opinion on the adequacy of reinsurance arrangements: This includes an assessment of the reinsurance programme and security, evaluation of alternative reinsurance programmes, calculation of reinsurance recoveries in technical provisions and the ORSA and reinsurance policies.

Contribution to risk management: in particular with respect to the risk modelling underlying the calculation of the capital requirements and the ORSA. The two key areas of Actuarial Function activity are in relation to the Standard Formula SCR and MCR, and the ORSA.

The Actuarial Function is required to report on its findings in each of the four areas above as a minimum, on an annual basis. The component reports are produced for each of these areas at the time that the analysis is completed. These component reports are then combined into an annual aggregate report which includes comments on the Actuarial Function's contribution to the Group's risk management system.

B.7 Outsourcing

The Group has chosen to outsource some of its operational functions and activities in order to take advantage of economies of scale and external expertise. The activities primarily affected by this arrangement are the Actuarial and Internal Audit functions as described above.

The Group has adopted an Outsourcing Policy which establishes a prudent risk management framework in relation to the management of outsourced arrangements and ensures compliance with relevant regulatory requirements. The Policy covers the entire outsourcing lifecycle, from identifying the need for outsourcing through relationship management and oversight, including performance measurement and reporting, and provides processes to effectively manage the risks associated with outsourcing relationships.

B.8 Any Other Information

None.

C Risk Profile (Unaudited)

Overview

The Group operates a low risk business model that is supported by a robust risk management framework which ensures risks are well understood and controlled. Policies and procedures are in place to ensure risks are managed within the Board's risk appetite.

A breakdown of the valuation of risks within the SCR is included within section E2.

Risk Profile Drivers and Measures

An overview of the principal risks associated with the Group's business including an outline of how each is managed follows. The risks that comprise the risk register have been allocated to risk categories which are aligned to the statement of Board risk appetite. For internal risk valuation purposes, each of the risks is valued across a range of probabilities by combining both actuarial and practical techniques. Our risk profile is calculated by our stochastic capital model, providing a consistent presentation of the possible deviation from business plan expectation for all risks and business entities. Meetings with risk owners take place to discuss the valuation of their risks.

For premium risk, we calculate model parameters based on our own claims history to set claims value and volatility expectations. Resulting parameters are incorporated into our stochastic capital model alongside our current reinsurance programme to calculate the range of future net claims (after reinsurance).

The modelling of reserving risk is based on our own claims history and takes into account our reinsurance programme.

Market risk for investment assets (including pension scheme assets) is provided by our investment advisors through an economic scenario generator (ESG). This information feeds directly into our stochastic capital model.

Some risks facing the Group are not quantifiable using statistical or mathematical techniques. Consideration has been given to these risks to ensure that, as far as possible, they are identified and an estimate made of their valuation at different likelihoods.

At each selected probability point (e.g. a likelihood of one in twenty years), the relevant individual risks within each risk category (underwriting, market and operational) have been correlated to provide values against the risk appetite statements. These figures are further correlated between risk categories to provide an overall value to compare to the risk limit shown in the statement of Board risk appetite.

During the year, our stochastic capital model has been further developed to enhance the valuation and presentation of our risk profile.

Stress and Scenario Testing

The stress and scenario framework is an important part of the Group's risk management framework and is applied to a range of business processes to assist management and the Board in understanding the potential vulnerabilities within the business model and financial plans. This approach is overseen by the ERM committee and is designed to provide qualitative and quantitative information on what risks look like under stressed conditions, including any mitigating actions available.

There are three main elements to the stress and scenario framework:

Sensitivity testing involves looking at the impact on the Group's business model of changing a single business plan assumption.

Stress and cenario testing involves changing a number of business plan assumptions at once to reflect a stressed but plausible economic or business scenario.

Reverse stress testing involves consideration of scenarios which could render the Group's current business model unviable.

C.1 Underwriting Risk

The Group includes companies that issue contracts that transfer insurance risk.

The principal risk the Group faces under insurance contracts is that actual claims payments or the timing thereof, differ from expectations. This risk is influenced by the frequency of claims, severity of claims and the subsequent development of long-tail claims.

In addition, the Group faces the risk of a catastrophic loss event, where the likelihood of the claim occurring is classified as extremely remote. This equates to a claim with a 1 in 200 chance of occurring.

The Group's underwriting strategy is to seek a diverse and balanced portfolio of risks in order to limit the variability in outcomes. In particular business is spread across geographical regions and vessel types and sizes. Underwriters calculate premiums for each risk written on a range of criteria, including (but not limited to) financial exposure, loss record, risk characteristics, limits and deductibles. The Group also recognises that insurance events are random by nature and that the actual number and size of events may vary from those estimated using established statistical techniques.

The objective is to ensure that risks are mitigated to a level within the statement of risk appetite approved by the Board. In order to achieve this, the controls operated include:

- Comprehensive reinsurance programme covering both vertical risk (one claim of a very high individual value) and horizontal risk (where many claims accumulate to a high value);
- Experienced underwriters operating to detailed procedural guidance, established authority limits and appropriate management review;
- Regular review of claims reserves, both for individual claims and in the aggregate;
- Monitoring of the claims environment to ensure that changes which could influence the future valuation of claims are recorded and accounted for; and
- Setting of overall technical provisions at a prudent percentile of confidence in accordance with the reserving policy approved by the Group Audit Committee and the Board.

Each of these mitigation techniques is monitored regularly to ensure that there have been no changes within the book of business or the insurance market which would render them ineffective or significantly less effective. In addition, regular monitoring of compliance with internal controls takes place to ensure their continuous effectiveness.

Given the wide spread of business there are no material underwriting risk concentrations for the Group.

C.2 Market Risk

Market risk is the risk that the value of the group's assets, liabilities or income from its assets may fluctuate as a result of market movements. Sources of general market risk include movements in interest rates (interest rate risk), exchange rates (currency risk) and asset prices (price risk) – all are further detailed below. It is important to note that none of these sources of risk is independent of the others.

The guiding principle for the Group's investment risk management, including market risk, credit risk and liquidity risk, is the Prudent Person Principle (Article 132 of the Solvency II EU Directive). In particular:

- Investment risks have been confirmed as 'ancillary' to those associated with the writing of insurance business, and defined as such within the Board's risk appetite;
- Some investment activities are outsourced to expert managers and advisers, although the Group Risk Committee remains responsible for the investment risk undertaken by the Group;
- Investment parameters specify detailed quantitative restrictions for all mandates; and
- The use of derivatives is strictly controlled and monitored.

Market risk is managed by adjusting the allocation to asset classes to reflect the investment risk appetite approved by the directors. The concentration of investments into any one asset is also restricted. The asset class allocation matches assets against technical provisions by currency and maturity. In addition, the Group ensures minimal risk is taken with committed regulatory capital.

Monitoring of the risk position compared to risk appetite takes place regularly using information from investment managers and custodians, specific value at risk models and economic scenario generators. Risk concentrations are captured using the 'look through' facilities within these models.

Currency Risk

Currency risk is the risk that the fair value of future cash flows of assets and liabilities will fluctuate because of changes in foreign exchange rates. The Group operates internationally and its exposures to foreign exchange risk arise primarily with respect to the US Dollar and UK Sterling but also Euro and other global currencies. The asset allocation policy applied to the investment portfolio contains provisions for matching of assets and liabilities by currency to mitigate the exposure.

Interest Rate Risk

Interest rate risk is the risk that the fair value or future cash flows of a financial instrument will fluctuate because of changes in market interest rates. Interest rate risk arises primarily from the nature and term of investments held and is managed through the buying and selling of appropriate fixed interest securities of different durations.

Price Risk

Price risk is the risk that the fair value or future cash flows of a financial instrument will fluctuate because of changes in market prices. The Group is exposed to price risk on its holdings in debt securities.

The Group manages its exposure to price risk by setting constraints on its investments and by limiting its investments in each country, sector and market. Market valuations are obtained both from investment managers and custodians on a regular basis.

C.3 Credit Risk

Credit risk is the risk that a counterparty will cause a financial loss by failing to discharge an obligation to a Group company. This risk arises principally on the Group's financial assets, including investments, reinsurance recoveries and premium receivables.

Investment related credit risk is managed through the board-approved investment guidelines issued to the investment managers. The guidelines impose strict diversification limits by credit rating, maturity and per issuer.

Non-investment related credit risk is managed through monitoring of overdue receivables from policyholders on a regular basis, and by the requirement for all reinsurers providing security on the Group's reinsurance programmes to comply with a minimum rating requirement.

The most significant concentration of credit risk lies within the reinsurance recoveries, in particular those from one reinsurer (NEMIA) which has been established by the members of North but does not form part of the Group. NEMIA is rated 'A' by Standard and Poor's and the risk to the Group is viewed as negligible in all but the most extreme circumstances.

C.4 Liquidity Risk

Liquidity risk is the risk that cash may not be available to pay obligations when due at a reasonable cost. Liquidity risk is managed by maintaining adequate reserves and banking facilities and ensuring that the spread of investments across short, medium and long term funds will enable any short term funding requirements to be met.

Liquidity is continuously monitored by review of actual and forecast cash flows and the Group has negligible liquidity risk in normal business circumstances. Premiums are received well in advance of liabilities and most assets are traded in extremely liquid markets so that funds are available from the sale of these without material discount in all but the most extreme cases.

The liquidity position is monitored under stressed scenarios which include major claim events and reductions in market liquidity. A detailed analysis of the maturity profile of financial instruments at the reporting date is included within the financial statements.

C.5 Operational Risk

The Group is exposed to operational risk, defined as the risk of loss resulting from inadequate or failed internal processes, people and systems or from external events. In particular, this includes the risk of business disruption, of compliance or regulatory breaches, or of poor service delivery, any of which could result in damage to the Group's reputation and reduce its ability to meet its stated objectives.

Primary responsibility for the development and implementation of controls to address operational risks rests with senior management. The main operational risks identified relate to compliance with legal and regulatory requirements and those related to business continuity and provision of IT services, including information security. These risks are separately identified on the risk register. There is no specific concentration of risk in this category.

Operational risk controls are many and varied given the wide range of possible causes, including controls in the following areas:

- Regular review of service delivery standards and prompt investigation of potential shortfalls in service delivery;
- Dedicated risk and compliance department with access to appropriate professional advice;
- Detailed business continuity planning and regular testing of recovery plans;
- Information security assessments, detailed gap analysis, and roll out of updated procedures and policies;
- Dedicated human resources department ensuring appropriate monitoring of recruitment and performance of staff members;
- Monitoring of monthly financial results and comparison of results to budget and forecast;
 and
- Regular monitoring of and interaction with all branches and subsidiaries.

C.6 Other Material Risks

Pension Risk

The Group operates two defined benefit pension schemes and is accordingly exposed to changes in the valuation of scheme assets and liabilities. Both schemes are closed to the future accrual of benefits. Full details of the schemes and their valuation at the balance sheet date can be found in the financial statements.

Whilst the management of the schemes' assets and the risks of the schemes are the responsibility of the trustees, the risk to the Group is managed through the regular monitoring of the asset valuation and the key economic indicators which influence the valuation of the obligations. In addition, the assets and liabilities of the schemes are considered and modelled alongside those of the Group.

C.7 Any Other Information

None.

D Valuation for Solvency purposes (Audited)

Basis of Preparation of the Group Solvency II Return

The Group applies the accounting consolidation-based method for preparing the Group solvency return. Unlike the IFRS financial statements however, not all of the Group entities as shown in Appendix 2 are included in the Solvency II consolidation. Full consolidation is applied only to insurance and reinsurance subsidiaries (SMI and North EU).

The other entities in the Group remain on the Solvency II balance sheet as investments – related undertakings including participations; or investments - other.

D.1 Assets

Assets are recognised and measured for Solvency II purposes consistently with the IFRS financial statements. Solvency II asset valuations also follow the IFRS financial statements where those financial statements provide a market consistent valuation. The main areas where the financial statements do not provide a market consistent valuation are:

- Investments related undertakings including participations;
- Reinsurance recoverables;
- Deferred acquisition costs; and
- Intangible assets.

The following table sets out the value of the Group's assets at 20th February 2020 and 20th February 2019:

	20 February 2020		20 Februa	20 February 2019	
	IFRS assets	Solvency II	IFRS Assets	Solvency II	
	US\$M	Assets	US\$M	Assets	
		US\$M		US\$M	
Intangible assets	19.1	-	19.0	1	
Property, plant and equipment	22.3	18.8	18.8	16.2	
Investments – related	-	3.7	-	3.7	
undertakings including					
participations					
Investments - other	230.1	154.9	170.8	105.9	
Reinsurance recoverables	1,193.3	1,236.7	758.1	743.4	
Receivables	104.0	1.3	108.8	16.2	
Deposits, Cash and cash	100.4	81.2	141.8	136.7	
equivalents					
Deferred acquisition costs	4.1	-	1.5	-	
Total Assets	1,673.3	1,496.6	1,218.8	1,022.1	

The Group's assets are recognised and valued using the following principles:

Intangible Assets

The intangible assets held by the Group (US\$19.1 million; 2019: US\$19.0 million) do not meet the criteria to be included as an asset for Solvency II purposes and therefore no value is attributable to them.

Property, Plant and Equipment

Land and buildings are valued for Solvency II purposes on the same basis as the financial statements as those statements are considered to provide a market consistent valuation.

Included in property, plant and equipment is land and buildings of US\$16.4 million (2019: US\$16.2 million). Land and buildings have been valued by independent valuers within the last three years and included at that revalued amount in the financial statements. This is also the market value of these properties in the Solvency II balance sheet. Alongside direct comparison of the properties with other properties sold in the relevant markets, the valuations have been performed using an investment method approach which involves an assessment of the likely annual rental value of the property which is then translated to a freehold capital value by applying an appropriate investment yield. The sensitivity of this valuation to changes in unobservable inputs is included in the Group's financial statements. Also included on the Solvency II balance sheet is a right of use asset of US\$2.4 million (2019: US\$nil) in respect of operating leases entered into by the Group.

Also included in the IFRS balance sheet is property, plant and equipment other than land and buildings and right of use assets (US\$2.5 million) which are assigned no value on the Solvency II balance sheet.

Investments – Related Undertakings Including Participations

All of the Group's undertakings are consolidated in the IFRS balance sheet and hence are not included as investments. Insurance undertakings (SMI and North EU) remain consolidated on a Solvency II basis, and so the value of the investments in participations on the Solvency II balance sheet relates to the investment in the brokerage subsidiaries of SMI.

The investments in the brokerage subsidiaries VODG and HMU are valued based on their cost for IFRS purposes but must be replaced by a market consistent valuation for Solvency II purposes. The investments are valued on an IFRS equity method, which adjusts the cost of the investments for subsequent movements in reserves. Any goodwill or intangible assets on the subsidiaries' own balance sheets are then deducted in arriving at the final Solvency II valuation.

Investments - Other

This includes the Group's financial investments and the investment in the Hydra North Cell.

All of the Group's financial investments are traded on mainstream exchanges and included in the financial statements at fair value, which is consistent with Solvency II valuation requirements. Fair value is determined based on published quotes in an active market. A market is regarded as active if quoted prices are readily available from a broker, dealer, exchange, pricing service, industry group or regulatory agency.

The investment in the Hydra North Cell is part of the mechanism through which North participates in

the International Group pooling agreement, with the Cell reinsuring part of North's claims incurred from that participation. The investment is valued using a current replacement cost approach which is an alternative valuation method as set out in the Solvency II regulations. This approach assumes that the service capacity of the asset can be measured as the amount of capital required to establish an alternative asset that could provide an equivalent amount of reinsurance security as the Cell currently provides to North. The valuation is therefore based on the excess of the assets of the Cell over its liabilities, both measured on a Solvency II basis. Note that as the investment in the Cell is considered to be a restricted asset (see section E.1 Own Funds), the solvency coverage of the Group is not sensitive to changes in the valuation of the investment.

The difference between the IFRS and Solvency II amount arises mainly from the fact that the Cell, which contains US\$94.9 million (2019: US\$82.0 million) of financial investments, is not consolidated in the Solvency II balance sheet. This is partially offset by the inclusion of the investment in the Cell itself (US\$19.7 million).

Reinsurance Recoverables

In the Solvency II balance sheet, the reinsurance recoverables are valued as part of net technical provisions (see D.2 Technical Provisions). Reinsurance recoverables represent amounts receivable from external reinsurers under the Group's reinsurance programme. The programme consists of excess of loss, stop loss and quota share reinsurance arrangements. In addition, the parent company, North, and its subsidiary, North EU, participate in the International Group pooling arrangement, including market reinsurance bought by the pool.

Receivables

Some of the receivables on the IFRS balance sheet are held by the Cell and the brokerage subsidiaries which aren't consolidated on the Solvency II balance sheet. In addition, there are insurance and reinsurance receivables that are included in the future cash flow forecasts for the purposes of calculating Solvency II technical provisions and hence not included as receivables on the Solvency II balance sheet. Adjustments are also made to remove prepayments from the Solvency II balance sheet.

Deposits, Cash and Cash Equivalents

Cash and deposits are included in both the IFRS financial statements and for Solvency II purposes at their fair value. The difference between the IFRS and Solvency II balance sheets is cash held by entities not consolidated on the Solvency II balance sheet. Deposit amounts are disclosed separately from cash and cash equivalents in the quantitative reporting templates.

Deferred Acquisition Costs

Deferred acquisition costs are considered as part of the future cash flow projections used to value the Solvency II technical provisions and are valued at US\$nil on the Solvency II balance sheet.

D.2 Technical provisions

The following table sets out the value of the Group's net technical provisions at 20th February 2020 and 20th February 2019:

	20 February 2020		20 February 2019	
	IFRS TPs US\$M	Solvency II TPs US\$M	IFRS TPs US\$M	Solvency II TPs US\$M
Gross Technical provisions	1,292.0	1,171.0	863.2	723.9
Reinsurance recoverables	(1,193.3)	(1,236.7)	(758.1)	(743.4)
Risk margin	N/a	22.4	N/a	19.9
Net Technical Provisions	98.7	(43.3)	105.1	0.4

The Group's technical provisions are in relation to business written under two lines of business. Marine, Aviation and Transport in relation to P&I, FD&D, Hull & Machinery and War risks underwritten and Fire and other damage to property in respect of the Aquaculture risks underwritten. The Group values TPs using the methodology prescribed by the Solvency II Directive and the Regulations made under that Directive. The TPs are made up of a best estimate of the claims, premiums and expense cash flows, which are then discounted to arrive at the necessary provisions. A specific risk margin is then added. The inclusion of future premiums, together with the high levels of reinsurance purchased by the Group, mean that reinsurance recoverables in the technical provisions can be in excess of the gross technical provisions, as is the case in the current year.

Similarly to the IFRS financial statements, there are a number of uncertainties inherent in the calculation of Solvency II technical provisions. The cash flows ultimately required to settle the net technical provisions are sensitive to a number of factors that can only be known for certain at the conclusion of a claim.

Claims

Gross and net claims are projected to their ultimate cost using standard actuarial techniques including chain ladder modelling. Claims cash flows are calculated on a best estimate basis which involves removing the allowance for prudence allowed for in the IFRS financial statements.

Premiums

Future premiums receivable and reinsurance premiums payable in respect of incepted business are taken from the IFRS balance sheet. They are then split between premiums on earned business which is included in the claims provision, and premiums on unearned business which is included in the premiums provision.

Expenses

Allowance is made for the expenses that will be incurred in managing the run-off of the technical provisions at the balance sheet date. Claims handling, policy administration, depreciation, investment management and an element of overhead expenses are included in the provision. Some of these expenses are additional to those included in the calculation of the claims handling reserve in the IFRS financial statements.

Bound but not Incepted (BBNI) Business

The majority of North's insurance business is underwritten with an inception date of 20 February, meaning that at the year-end valuation date there is a significant amount of BBNI business. Provision is made for the future cash flows in relation to this business taking into account premiums, expected claims, and associated expenses expected to be incurred in the management of that business. This BBNI business is not included in the IFRS valuation of technical provisions.

Events not in Data (ENID)

Events not in data are modelled based on the estimated development of latent claims for an as yet unknown industrial disease, based in part on the development of asbestosis claims historically. This modelling results in a percentage loading which is then added to both earned and unearned business to allow for ENIDs. No such provision is made in the IFRS valuation of technical provisions.

Reinsurer Bad Debt

The technical provisions include an allowance for reinsurer bad debt.

Projected Cash Flows

Projected cash flows are estimated by applying historical payment patterns to the estimates of ultimate claims, premiums and expenses.

Discounting

Projected cash flows are discounted using the EIOPA prescribed risk-free interest rate term structure applicable to each currency for which technical provisions are calculated. IFRS technical provisions are not discounted.

Risk Margin

The risk margin represents the estimated cost of capital for an insurer taking on the technical provisions of the Group at the valuation date and running the provisions off to zero. The risk margin is calculated as the sum of the risk margins for each insurance and reinsurance undertaking consolidated in the Solvency II balance sheet. The risk margin for each insurance and reinsurance undertaking is recalculated at the valuation date and one year later on a run-off basis and is then projected forward on the assumption that the SCR runs-off in proportion to the best estimate technical provisions. A cost of capital of 6% is then applied to the SCR at each future date, with the corresponding costs discounted back to the valuation date to reflect the time value of money.

D.3 Other liabilities

The following table sets out the value of the Group's other liabilities at 20th February 2020 and 20th February 2019:

	20 Febru	20 February 2020		20 February 2019	
	IFRS Liabilities	Solvency II Liabilities	IFRS Liabilities	Solvency II Liabilities	
	US\$M	US\$M	US\$M	US\$M	
Payables	66.9	33.8	52.1	16.5	
Pension benefit obligations	64.1	64.1	52.3	52.3	
Derivative financial instruments	1.1	1.1	2.7	2.7	
Total other liabilities	132.1	99.0	107.1	71.5	

The Group's other liabilities are recognised and valued for Solvency II purposes on the same basis as the IFRS financial statements.

Payables on the IFRS balance sheet include liabilities held by the Hydra North Cell and the brokerage subsidiaries which aren't consolidated on the Solvency II balance sheet. In addition, insurance and reinsurance payables are included in the future cash flow projections used to value technical provisions for Solvency II purposes, and so not included as payables on the Solvency II balance sheet.

The IAS 19 valuations of the defined benefit pension schemes included in the IFRS financial statements are considered to be an economic valuation of the net liability of the Group associated with the operation of the schemes. Further information on the valuation of the net obligations is included in the financial statements of the Group. The schemes require the Group to fund future payments to members of the schemes and as such exposes the group to the risk that the assets held by the schemes are insufficient to meet the scheme obligations as they fall due for payment. The following table sets out the value and nature of the pension scheme's assets at 20 February 2020 and 20 February 2019:

	20 February	20 February
	2020	2019
	US\$M	US\$M
Equities	52.6	51.6
Bonds	67.9	59.6
Other	-	0.5
Cash	12.5	10.3
Total	133.0	122.0

D.4 Alternative Valuation Methods

Alternative valuation methods as prescribed by the Solvency II regulations are used to value the investment in the Hydra North Cell and the land and buildings held by the company – details are provided in section D.1 Assets.

D.5 Any Other Information

None.

E Capital Management (Audited)

E.1 Own Funds

The Group has a simple capital structure. IFRS balance sheet reserves comprise only tier 1 items derived from past underwriting and investment surpluses.

In addition to basic own funds, North have received PRA approval for a maximum of 50% of the SCR to be met using ancillary own funds ("AOFs"). These are included as tier 2 own funds. AOFs represent an allowance reflecting North's ability to make additional premium calls on its members in the event of a shortfall. The amount that can be included is calculated as a percentage of member's P&I premium making an appropriate allowance for default risk, or, if lower, an amount equal to 50% of the SCR. The current approval for AOFs was granted on 18 February 2020 and expires on 20 April 2023. In the event of an additional call, the additional own funds raised would form part of the Group's surplus and be included in tier one capital.

The Group's objective with respect to the management of own funds is to ensure that sufficient resources are available to cover 120% of the SCR at any point in time. The Group uses a five year planning horizon when managing own funds to ensure this level is maintained at all times.

Solvency II Own Funds at 20 February 2020 and 20 February 2019 are shown in the table below:

	20 Feb 2020 US\$M	20 Feb 2019 US\$M
Income & expenditure account	207.5	218.0
Contingency funds	36.2	25.6
Revaluation reserve	5.3	4.6
Non-controlling interest	0.3	0.3
Total IFRS Resources	249.3	248.5
Solvency II adjustments (including differing basis of consolidation)	(45.1)	(41.7)
Solvency II excess of assets over liabilities	204.2	206.8
Ring fenced funds	(2.6)	(2.1)
Tier 1 own funds	201.6	204.7
Ancillary own funds (Tier 2)	59.5	69.3
Total Solvency II Resources (Own Funds)	261.1	274.0

The reconciliation reserve consists of the Solvency II excess of assets over liabilities (US\$204.2 million; 2019: US\$206.8 million) less the adjustment for restricted own fund items in respect of ringfenced funds (US\$(2.6) million; 2019: US\$(2.1) million).

Solvency II Adjustments

All differences included as Solvency II adjustments relate to the differing basis of consolidation and the valuation differences for assets and liabilities relative to the financial statements as set out in Section D Valuation for Solvency purposes.

Capital Transferability

The capital represented by the investment in Hydra Insurance Company Limited (North Cell) is not available to the Group to fully absorb losses on a going-concern basis. An adjustment has been made to Solvency II resources for this ring-fenced capital. The excess of assets over liabilities for the ring fenced fund is US\$19.7 million, the adjustment of US\$2.6 million represents this excess less the contribution of the ring fenced fund to the SCR of US\$17.1 million.

All of the other assets of the Group are available to meet liabilities as and when they fall due, and therefore the Group has no other restrictions with regard to capital transferability.

E.2 Solvency Capital Requirement and Minimum Consolidated Group SCR

The following table shows an analysis of the Group's SCR split by risk modules at 20 February 2020 and 20 February 2019:

	20 Feb 2020 US\$M	20 Feb 2019 US\$M
Market risk	58.9	64.7
Counterparty default risk	44.3	40.3
Underwriting risk	18.0	25.9
Diversification	(25.0)	(29.2)
Basic SCR	96.2	101.7
Operational risk	22.9	21.7
SCR excluding capital add-on	119.1	123.4
Agreed capital add-on (defined benefit pension schemes)	-	22.5
Solvency Capital Requirement	119.1	145.9

The reduction in market risk is primarily driven by better matching of assets and liabilities held by the Company sponsored defined benefit pension schemes for the interest rate risk sub-module. This follows a change in investment strategy adopted by the scheme trustees and the investment return in the year for schemes closed to future accrual.

An annual assessment of the appropriateness of the standard formula SCR to North is carried out. The last review, completed in November 2019, confirmed that the standard formula SCR was appropriate for all risks.

Previous reviews of the appropriateness of the standard formula SCR had resulted in an agreement with the PRA to apply a voluntary capital add-on of US\$22.5 million in respect of the defined benefit pension schemes. This reflected management's assessment at the time that this was necessary to capture the risks associated with the schemes. Following a re-assessment of these risks and their materiality to the overall SCR the standard formula is now considered appropriate for all risks. An application to the PRA to remove the voluntary capital add-on was approved by the PRA on 8 March 2019.

The final amount of the SCR, including the capital add-on, is subject to supervisory assessment.

Minimum Consolidated Group SCR

The Minimum Consolidated Group SCR is the sum of the MCRs of the insurance and reinsurance undertakings included in the Solvency II consolidation. This is US\$41.3 million as at 20 February 2020.

Coverage of the SCR and Minimum Consolidated Group SCR

The following tables show the Group's coverage of the SCR and Minimum Consolidated Group SCR.

Coverage of SCR	
Own funds	US\$261.1M
SCR	US\$119.1M
Coverage	US\$142.0M
% Coverage	219%
Coverage of Minimum Consolidated Group SCR	
Own funds	US\$201.6M
Minimum Consolidated Group SCR	US\$41.3M
Coverage	US\$160.3M
% Coverage	488%

E.3 Use of the Duration-Based Equity Risk Sub-Module in the Calculation of the SCR

The Group does not use the duration-based equity risk sub-module for the calculation of its SCR.

E.4 Differences Between the Standard Formula and any Internal Model Used

The Group does not use an internal model to calculate any part of its SCR.

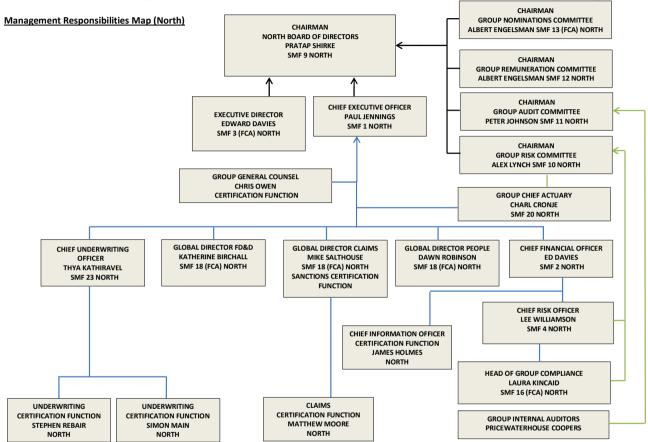
E.5 Confirmation of Compliance with the SCR & Minimum Consolidated Group SCR

The Group has complied with the SCR and Minimum Consolidated Group SCR throughout the year.

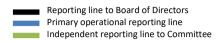
E.6 Any Other Information

None.

Appendix 1 – Management Responsibilities Map
Senior Insurance Management Functions & Key Functions – Responsible Individuals and Reporting Lines



Reporting Lines



Key

PRA Senior Management Functions

SMF 1 – Chief Executive Function

SMF 2 – Chief Finance Function

SMF 4 – Chief Risk Function

SMF 5 – Head of Internal Audit Function (Election for outsourcing applied as North SMF 16 –Compliance Oversight Function not considered 'significant')

SMF 7 – Group Entity Senior Insurance Manager Function

SMF 9 – Chairman

SMF 10 – Chair of Risk Committee

SMF 11 – Chair of Audit Committee

SMF 12 – Chair of Remuneration Committee

SMF 20 - Chief Actuary Function

SMF 23 – Chief Underwriting Officer Function

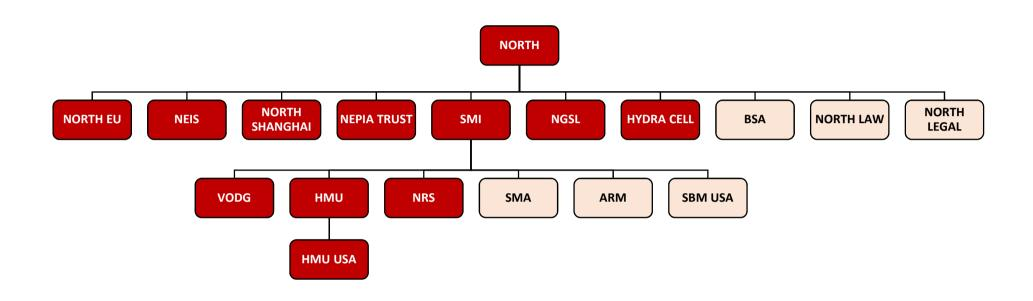
FCA Senior Management Functions

SMF 3 - Executive Director

SMF 13 – Chair of Nominations Committee

SMF 18 – Other Overall Responsibility Function

Appendix 2 - Group Structure



North EU – North of England Protecting and Indemnity Association Limited	HYDRA Cell – Hydra Insurance Company Limited (North Segregated Cell)
NEIS -North of England Insurance Services Inc.	VODG – Van Olst De Graaf & Co B.V.
North Shanghai - North of England Marine Consultant (Shanghai) Ltd. Co.	HMU – Harlock Murray Underwriting Limited
NEPIA Trust – NEPIA Trust Company Limited	NRS – North Risk Services Limited
SMI – Sunderland Marine Insurance Company Limited	HMU USA - Harlock Murray Underwriting LLC

NGSL - North Group Services Limited

Active Dormant

Appendix 3 - Glossary of Terms

Basic SCR – The SCR before operational risk and capital add-ons

BBNI – Bound but not incepted. Refers to insurance contracts which the business is obliged to enter into where the inception date is after the valuation date

Combined ratio – claims incurred and expenses as a proportion of premiums

CRO - Chief Risk Officer

EIOPA – European Insurance and Occupational Pensions Authority

ENID – Events not in data. Refers to possible future insured events which have not previously occurred

ERM Committee – Enterprise Risk Management Committee

Expense ratio – an expression of expenses as a proportion of premiums

GRC - Group Risk Committee

IAS 19 – The international financial reporting standards for employee benefits, including defined benefit pension schemes

IFRS - International Financial Reporting Standards

IG – International Group of Protection & Indemnity Clubs, of which North is a member

IG Pool – A mechanism for members of the IG to pool their large claims

Loss ratio – an expression of claims incurred as a proportion of premiums

MCR – Minimum Capital Requirement

Minimum Consolidated Group SCR – The Group equivalent of the MCR, being the sum of the MCRs of the individual entities making up the Group.

ORSA - Own Risk and Solvency Assessment

Own Funds – the capital resources available to the Group

QRTs - Quantitative Reporting Templates

Reconciliation reserve – a component of own funds

SCR - Solvency Capital Requirement

SFCR - Solvency Financial Condition Report

SIMF – Senior Insurance Management Function

Standard Formula – the approach applied by the Group to calculate its SCR

Appendix 4 - SFCR Quantitative Templates

S.02.01.02	Balance Sheet
S.05.01.02	Premium, claims & expenses by line of business
S.05.02.01	Premium, claims & expenses by country
S.23.01.22	Own funds
S.25.01.22	Solvency Capital Requirement – for undertakings on Standard Formula
S.32.01.22	Undertakings in the scope of the group

North of England Protecting & Indemnity Association Ltd

Solvency and Financial Condition Report

Disclosures

20 February

2020

(Monetary amounts in USD thousands)

General information

Participating undertaking name Group identification code

Type of code of group

Country of the group supervisor

Language of reporting

Reporting reference date

Currency used for reporting

Accounting standards

Method of Calculation of the group SCR

Method of group solvency calculation

Matching adjustment

Volatility adjustment

Transitional measure on the risk-free interest rate

Transitional measure on technical provisions

North of England Protecting & Indemnity Association Ltd
XJCO61LLUWTBTNWIXO53
LEI
GB
en
20 February 2020
USD
IFRS
Standard formula
Method 1 is used exclusively
No use of matching adjustment
No use of volatility adjustment
No use of transitional measure on the risk-free interest rate
No use of transitional measure on technical provisions

List of reported templates

S.02.01.02 - Balance sheet

S.05.01.02 - Premiums, claims and expenses by line of business

S.05.02.01 - Premiums, claims and expenses by country

S.23.01.22 - Own Funds

S.25.01.22 - Solvency Capital Requirement - for groups on Standard Formula

S.32.01.22 - Undertakings in the scope of the group

S.02.01.02

Balance sheet

		value
	Assets	C0010
R0030	Intangible assets	
R0040	Deferred tax assets	
R0050	Pension benefit surplus	
R0060	Property, plant & equipment held for own use	18,787
R0070	Investments (other than assets held for index-linked and unit-linked contracts)	190,548
R0080	Property (other than for own use)	0
R0090	Holdings in related undertakings, including participations	3,700
R0100	Equities	19,700
R0110	Equities - listed	
R0120	Equities - unlisted	19,700
R0130	Bonds	18,811
R0140	Government Bonds	16,304
R0150	Corporate Bonds	2,507
R0160	Structured notes	0
R0170	Collateralised securities	0
R0180	Collective Investments Undertakings	116,334
R0190	Derivatives	57
R0200	Deposits other than cash equivalents	31,946
R0210	Other investments	0
R0220	Assets held for index-linked and unit-linked contracts	
R0230	Loans and mortgages	0
R0240	Loans on policies	0
R0250	Loans and mortgages to individuals	
R0260	Other loans and mortgages	
R0270	Reinsurance recoverables from:	1,236,741
R0280	Non-life and health similar to non-life	1,236,741
R0290	Non-life excluding health	1,236,741
R0300	Health similar to non-life	
R0310	Life and health similar to life, excluding index-linked and unit-linked	0
R0320	Health similar to life	
R0330	Life excluding health and index-linked and unit-linked	
R0340	Life index-linked and unit-linked	
R0350	Deposits to cedants	0
R0360	Insurance and intermediaries receivables	
R0370	Reinsurance receivables	
R0380	Receivables (trade, not insurance)	1,349
R0390	Own shares (held directly)	
R0400	Amounts due in respect of own fund items or initial fund called up but not yet paid in	0
R0410	Cash and cash equivalents	49,303
R0420	Any other assets, not elsewhere shown	
R0500	Total assets	1,496,728

Solvency II

S.02.01.02

Balance sheet

		Solvency II value
	Liabilities	C0010
R0510	Technical provisions - non-life	1,193,410
R0520	Technical provisions - non-life (excluding health)	1,193,410
R0530	TP calculated as a whole	
R0540	Best Estimate	1,170,970
R0550	Risk margin	22,440
R0560	Technical provisions - health (similar to non-life)	0
R0570	TP calculated as a whole	
R0580	Best Estimate	
R0590	Risk margin	
R0600	Technical provisions - life (excluding index-linked and unit-linked)	0
R0610	Technical provisions - health (similar to life)	0
R0620	TP calculated as a whole	
R0630	Best Estimate	
R0640	Risk margin	
R0650	Technical provisions - life (excluding health and index-linked and unit-linked)	0
R0660	TP calculated as a whole	
R0670	Best Estimate	
R0680	Risk margin	
R0690	Technical provisions - index-linked and unit-linked	0
R0700	TP calculated as a whole	
R0710	Best Estimate	
R0720	Risk margin	
R0740	Contingent liabilities	
R0750	Provisions other than technical provisions	
R0760	Pension benefit obligations	64,089
R0770	Deposits from reinsurers	,
R0780	Deferred tax liabilities	
R0790	Derivatives	1,066
R0800	Debts owed to credit institutions	,
R0810	Financial liabilities other than debts owed to credit institutions	
R0820	Insurance & intermediaries payables	
R0830	Reinsurance payables	
R0840	Payables (trade, not insurance)	33,835
R0850	Subordinated liabilities	0
R0860	Subordinated liabilities not in BOF	
R0870	Subordinated liabilities in BOF	0
R0880	Any other liabilities, not elsewhere shown	
R0900	Total liabilities	1,292,400
		, , , , , ,
R1000	Excess of assets over liabilities	204,328

5.05.01.02

business
of
line
by
expenses
and
claims
Premiums,

aı
≝
ェ
ö
Z

			Line of Business for: non-life insurance and reinsurance obligations (direct business and accepted proportional reinsurance)	r: non-life insur	ance and reins	rance obligat	ions (direct busi	iness and accel	pted proportion	nal reinsuranc	(c)		Line of busi	iness for: accepted reinsurance	Line of business for: accepted non-proportional reinsurance	ortional	
	Medical expense insurance	Income protection insurance	Workers' compensation insurance	Motor vehicle liability insurance	Other motor insurance	Marine, aviation and transport insurance	Fire and other damage to property insurance	General liability insurance	Credit and suretyship insurance	Legal expenses insurance	Assistance	Misc. financial loss	Health	Casualty	Marine, aviation and transport	Property	Total
	C0010	C0020	C0030	C0040	C0050	09000	C0070	08000	06000	C0100	C0110	C0120	C0130	C0140	C0150	C0160	C0200
							-										
						345,573	11,844										357,417
R0120 Gross - Proportional reinsurance accepted												١					0
ROLSO GLOSS - NOII-proportional remisurance accepted						308 035	10 635						+	+			319 570
						36.638											37.847
R0210 Gross - Direct Business						336,139	10,428										346,567
R0220 Gross - Proportional reinsurance accepted																	0
R0230 Gross - Non-proportional reinsurance accepted																	0
R0240 Reinsurers' share						298,872	9,526										308,398
R0300 Net						37,266	805										38,168
Claims incurred																	
R0310 Gross - Direct Business						771,697	49,506										821,202
R0320 Gross - Proportional reinsurance accepted																	0
R0330 Gross - Non-proportional reinsurance accepted																	0
R0340 Reinsurers' share						733,535	45,837										779,372
R0400 Net						38,162	3,669										41,830
Changes in other technical provisions																	
R0410 Gross - Direct Business																	0
R0420 Gross - Proportional reinsurance accepted																	0
R0430 Gross - Non-proportional reinsurance accepted													-				0
R0440 Reinsurers' share																	0
R0500 Net						0	0										0
R0550 Expenses incurred						2,605	999-										1,948
R1200 Other expenses					1									-			0
R1300 Total expenses																	1,948

5.05.02.01

Premiums, claims and expenses by country

Non-life

	Home Country	Top 5 countries (b)	Top 5 countries (by amount of gross premiums written) - non-life obligations	remiums written) -	Top 5 countries (by amount of gross premiums written) - non-life oblisations	y amount of gross ten) - non-life tions	Total Top 5 and
R0010		Ш					home country
	C0080	06000	C0100	C0110	C0120	C0130	C0140
Premiums written							
R0110 Gross - Direct Business	200,784	135,238					336,021
R0120 Gross - Proportional reinsurance accepted	0	0					0
R0130 Gross - Non-proportional reinsurance accepted	0	0					0
R0140 Reinsurers' share	146,327	124,424					270,751
R0200 Net	54,457	10,814					65,270
Premiums earned							
R0210 Gross - Direct Business	203,885	126,907					330,793
R0220 Gross - Proportional reinsurance accepted	0	0					0
R0230 Gross - Non-proportional reinsurance accepted	0	0					0
R0240 Reinsurers' share	182,689	118,383					301,072
R0300 Net	21,196	8,525					29,721
Claims incurred							
R0310 Gross - Direct Business	998,366	220,009					819,375
R0320 Gross - Proportional reinsurance accepted	0	0					0
R0330 Gross - Non-proportional reinsurance accepted	0	0					0
R0340 Reinsurers' share	572,198	207,837					780,036
R0400 Net	27,168	12,172					39,339
Changes in other technical provisions							
R0410 Gross - Direct Business							0
R0420 Gross - Proportional reinsurance accepted							0
R0430 Gross - Non-proportional reinsurance accepted							0
R0440 Reinsurers' share							0
R0500 Net	0	0					0
R0550 Expenses incurred	4,626	-4,100					525
R1200 Other expenses							
R1300 Total expenses							525

R1200 Other expenses R1300 Total expenses

5.23.01.22

Own Funds

Basic own funds before deduction for participations in other financial sector

- Non-available called but not paid in ordinary share capital at group level Ordinary share capital (gross of own shares)
- Share premium account related to ordinary share capital

R0030

- Initial funds, members' contributions or the equivalent basic own-fund item for mutual and mutual-type undertakings R0040
- R0060
- Subordinated mutual member accounts R0050
- Non-available subordinated mutual member accounts at group level
- Surplus funds R0070

R0080

- Non-available surplus funds at group level Preference shares R0090
- Non-available preference shares at group level R0100
- Share premium account related to preference shares R0110
- Non-available share premium account related to preference shares at group level R0120
- R0130
- R0140 Subordinated liabilities
- Non-available subordinated liabilities at group level R0150
- An amount equal to the value of net deferred tax assets R0160
- The amount equal to the value of net deferred tax assets not available at the group level R0170
- Non available own funds related to other own funds items approved by supervisory authority Other items approved by supervisory authority as basic own funds not specified above R0180 R0190
- R0200 Minority interests (if not reported as part of a specific own fund item)
- Non-available minority interests at group level R0210
- Own funds from the financial statements that should not be represented by the reconciliation reserve and do not meet the criteria to be classified as Solvency II own funds R0220
 - Deductions for participations in other financial undertakings, including non-regulated undertakings carrying out financial activities R0230
 - whereof deducted according to art 228 of the Directive 2009/138/EC

R0240

- Deductions for participations where there is non-availability of information (Article 229) R0250 R0260
- Deduction for participations included by using D&A when a combination of methods is used
- Total of non-available own fund items R0270
- **Total deductions** R0280
- Total basic own funds after deductions R0290

Ancillary own funds

- Unpaid and uncalled ordinary share capital callable on demand R0300
- Unpaid and uncalled initial funds, members' contributions or the equivalent basic own fund item for mutual and mutual type undertakings, callable on demand R0310
 - Unpaid and uncalled preference shares callable on demand

R0320

- R0330 A legally binding commitment to subscribe and pay for subordinated liabilities on demand
- R0340 Letters of credit and guarantees under Article 96(2) of the Directive 2009/138/EC
- R0350 Letters of credit and guarantees other than under Article 96(2) of the Directive 2009/138/EC
- Supplementary members calls other than under first subparagraph of Article 96(3) of the Directive 2009/138/EC Supplementary members calls under first subparagraph of Article 96(3) of the Directive 2009/138/EC
- Non available ancillary own funds at group level
- Other ancillary own funds R0380 R0390

R0370

R0360

- Total ancillary own funds R0400

Own funds of other financial sectors

- Credit Institutions, investment firms, financial institutions, alternative investment fund managers, UCITS management companies
- Institutions for occupational retirement provision

R0420

- Non regulated entities carrying out financial activities
- R0440 Total own funds of other financial sectors

	r	i	i		
Total		ner 1 unrestricted	restricted	Tier 2	Tier 3
C0010		C0020	C0030	C0040	C0050
	0	0		0	
	0				
	0	0		0	
	0	0		0	
	0		0	0	0
	0				
	0	0			
	0	0			
	0		0	0	0
	0				
	0		0	0	0
	0				
201,	201,778	201,778			
	0		0	0	0
	0				
	0				0
	0				0
	0	0	0	0	0
	0				
	0				
	0				
	7	٠			
	0				
	0				
	0				
	0				
	0	0	0	0	0
	0	0	0	0	0
201,	201,778	201,778	0	0	0
	0				
	0				
	0				
	0				
	0				
	0				
. 59,	29,500			59,500	
	0				
	0				

						59,500				29,500
0	0	0	0	0	0	00	0	0	0	00
)		0				59,500	0	0		29,500

			0	
			0	
			0	
			0	
0	0	0	0	

0

S.23.01.22 Own Funds

Basic own funds before deduction for participations in other financial sector

Own funds when using the D&A, exclusively or in combination of method 1

- Own funds aggregated when using the D&A and combination of method R0450
- R0460 Own funds aggregated when using the D&A and combination of method net of IGT
- R0520 Total available own funds to meet the consolidated group SCR (excluding own funds from other financial sector and from the undertakings included via D&A)

 - Total eligible own funds to meet the consolidated group SCR (excluding own funds from other financial sector and from the undertakings included via D&A) Total available own funds to meet the minimum consolidated group SCR R0560
 - R0570 Total eligible own funds to meet the minimum consolidated group SCR (group)
- R0610 Minimum consolidated Group SCR
- R0650 Ratio of Eligible own funds to Minimum Consolidated Group SCR
- Total eligible own funds to meet the group SCR (including own funds from other financial sector and from the undertakings included via D&A)
- **Group SCR** R0660 R0680
- R0690 Ratio of Eligible own funds to group SCR including other financial sectors and the undertakings included via D&A

Reconcilliation reserve

- Own shares (held directly and indirectly) Excess of assets over liabilities R0700

 - R0710 R0720
- Forseeable dividends, distributions and charges
- R0740 Adjustment for restricted own fund items in respect of matching adjustment portfolios and ring fenced funds Other basic own fund items R0730
- Other non available own funds R0750
- R0760 Reconciliation reserve

Expected profits

- Expected profits included in future premiums (EPIFP) Life business Expected profits included in future premiums (EPIFP) Non- life business
 - R0780
- R0790 Total Expected profits included in future premiums (EPIFP)

Tion 2	2 10 1	C0050
Tior 2	7 1911	C0040
Tier 1	restricted	C0030
Tier 1	unrestricted	C0020
Total	lotal	C0010

		0		0				0		
		29,500	0	29,500	0			29,500		
		0	0	0	0			0		
		201,778	201,778	201,778	201,778			201,778		
0	0	261,278	201,778	261,278	201,778	41,300	488.57%	261,278	119,042	219.48%

C0060	204,328		0	2,550	201,778	

0	0

S.25.01.22 Solvency Capital Requirement - for groups on Standard Formula

USP Simplifications	C0090 C0120					USP Key	1 Increase in the amount of amulty benefits 9 - None	For health underwriting risk: 1 - Increase in the amount of annuity	2 - Standard deviation for NSLT health	premium risk 3 - Standard deviation for NSLT health gross	premium risk 4 - Adjustment factor for non-proportional	reinsurance 5 - Standard deviation for NSLT health	reserve risk 9 - None	For non-life underwriting risk:	reinsurance	6 - Standard deviation for non-life	premium risk 7 - Standard deviation for non-life gross	premium risk 8 - Ctandard domination for non-life	reserve risk	9 - None							
Gross solvency capital requirement	C0110 58,702	46,282	0	18,859	-30,417	0	93,426	C0100 22,899	0	0	116 325	0	116,325		0	99,228	17,098	0	0	41,300		0	0	0	0	0	2,717
	ROO10 Market risk	R0020 Counterparty default risk	_	R0050 Non-life underwriting risk	R0060 Diversification	R0070 Intangible asset risk	R0100 Basic Solvency Capital Requirement	Calculation of Solvency Capital Requirement R0130 Operational risk	R0140 Loss-absorbing capacity of technical provisions	R0150 Loss-absorbing capacity of deferred taxes	R0160 Capital requirement for business operated in accordance with Art. 4 of Directive 2003/41/EC			Other information on SCR	R0400 Capital requirement for duration-based equity risk sub-module	R0410 Total amount of Notional Solvency Capital Requirements for remaining part	R0420 Total amount of Notional Solvency Capital Requirements for ring fenced funds	R0430 Total amount of Notional Solvency Capital Requirements for matching adjustment portfolios	R0440 Diversification effects due to RFF nSCR aggregation for article 304	R0470 Minimum consolidated group solvency capital requirement	Information on other entities	R0500 Capital requirement for other financial sectors (Non-insurance capital requirements)	Credit institutions, investment firms and financial institutions, alternative investment funds managers, UCITS management companies	R0520 Institutions for occupational retirement provisions	R0530 Capital requirement for non- regulated entities carrying out financial activities	R0540 Capital requirement for non-controlled participation requirements	R0550 Capital requirement for residual undertakings

0 119,042

R0560 SCR for undertakings included via D&A R0570 Solvency capital requirement

Overall SCR

S.32.01.22 Undertakings in the scope of the group

From Land Land Land Land Land Land Land Land									
CORDITION CORDITION <t< th=""><th></th><th>Country</th><th>Identification code of the undertaking</th><th>Type of code of the ID of the undertaking</th><th></th><th>Type of undertaking</th><th>Legal form</th><th>Category (mutual/non mutual)</th><th>Supervisory Authority</th></t<>		Country	Identification code of the undertaking	Type of code of the ID of the undertaking		Type of undertaking	Legal form	Category (mutual/non mutual)	Supervisory Authority
GE KACCOSTILLIVITETNIVITOSTA LEB Inchiral Projecting & Inchesting Company Limited by Guarantee Non-trust 15 55500ADDITESTANDERS LEB Standerland Martine Instructee Co Ltd Non-title finearance undertaking Company Limited by Guarantee Non-title finearance undertaking Non-title finearance undertaking Non-title finearance undertaking Inchiral Martine Martine Inchiral England Rel Dack Non-title finearance undertaking Company Limited by Guarantee Non-title finearance undertaking Non-title finearance undertaking	Row	C0010	C0020	C0030	C0040	C0050	09000	C0070	C0080
65 547900M0M33004MMG7 LED Standerland Marine Insurance Co Lud Montife insurance Co Lud Montife insurance undertaking Non Inferioration decrashing Company Unimed by Guarantee by Montife insurance undertaking Company Unimed by Guarantee by Montife insurance undertaking Non-mutual Montane Annual Managhan Page of the Cooperation of Standard Manner Consultant (Shanghal) L Non-mutual Montane Annual Managhan Page of the Cooperation of Standard Manner Consultant (Shanghal) L Other Company Department of Company United and Manner Consultant (Shanghal) L Other Other Company Department of Company United and Manner Consultant (Shanghal) L Other Company Department of Company United and Manner Consultant (Shanghal) L Other Company Department of Company United and Manner Consultant (Shanghal) L Other Other Company Department of Company United and Manner Consultant (Shanghal) L Other Other Company Department of Company United and Manner Consultant (Shanghal) L Other	-		XJCO61LLUWTBTNWIXO53	9	North of England Protecting & Indemnity Associat		Company Limited by Guarantee		Prudential Regulatory Authority
fig Shouthout (Sex) (RESY) (RESY) LEI Not of England Pill DLAC Non life insurance undertaking Company Autural Mutural 2A Shades Specific code kort of England Marrine (Artica) Limited Other Other Company Company Non-mutual 6B Harby Toast Specific code Risks Shipowners Association Other Other Company Company Limited Non-mutual 6B Shade Lab Specific code Risks Shipowners Association Other Other Company Limited Non-mutual 6B Ash Specific code Risks Shipowners Association Other Other Company Company Limited Non-mutual Asia Specific code Risks Shipowners Association Other Other Company Company Company Limited Non-mutual Asia Specific code Risks Lab Specific code Annual Management (USA) LLC Other Other Company Comp	2		549300MOM6330NHVMI67	IBI	Sunderland Marine Insurance Co Ltd	Non life insurance undertaking	Company Limited by Guarantee		Prudential Regulatory Authority
SAM Shade Storeffic coole Storeffic coole Storeffic coole Morth Shanghal Other Company GB Nexth Stanghal Specific coole PIPAD Trust Company Limited Other Company GB RAA Specific coole PIPAD Trust Company Limited Other Company GB North Law Specific coole Pipad Trust Company Limited Other Company M VoDG Specific coole North Law Limited Other Company M VoDG Specific coole North Law Limited Other Other M VoDG Specific coole North Law Limited Other Other M VoDG Specific coole North Law Limited Other Other M Specific coole North Law Limited Other Other Other M Specific coole North And Insurance Pot Limited Other Other Other M Specific coole Almonard Insurance Services Limited Other Other Oth			635400AADIICESCVBE87	TEI	North of England P&I DAC		Company		Central Bank of Ireland
CM North Shanghai Specific code North Off England Marine Consultant (Shanghai) L Other Company GB BAA Specific code British Shipowners Association Other Company GB BAA Specific code British Shipowners Association Other Company GB Morth Legal Specific code North Legal Limited Other Company All Specific code North Legal Limited Other Other Company All Specific code North Legal Limited Other Other Company All Specific code Hand Ost de Garaf & CoBW Morther Muray Underwriting Limited Other Company All Specific code Hand Cock Muray Underwriting LLC Other Other Company All Specific code Hand Cock Muray Underwriting LLC Other Other Company All Specific code Hand Cock Muray Underwriting LLC Other Other Company All Specific code Hand Cock Muray Underwriting LLC	4		SMA	Specific code		Other	Company	Non-mutual	
GB Nept Trust Specific code Hitsh Shipowners Association Other Company GB Shorth Law Specific code Hitsh Shipowners Association Other Company GB North Law Specific code North Legal Limited Other Company NB YoDG Specific code North Legal Limited Other Company CA HMU Specific code Harlock Murray Underwriting Limited Other Company VB Specific code Harlock Murray Underwriting LLC Other Company VB Specific code Harlock Murray Underwriting LLC Other Company VB Specific code Harlock Murray Underwriting LLC Other Company VB ARM Specific code Harlock Murray Underwriting LLC Other Company VB ARM Specific code Harlock Murray Underwriting LLC Other Other VB ARM Specific code Harlock Murray Underwriting LLC Other Other VB Specifi	2		North Shanghai	Specific code	North of England Marine Consultant (Shanghai) L		Company	Non-mutual	
GB Morth Law Specific code Bntish Shipowners Association Other Other Company GB North Law Specific code North Legal Limited Other Company NL VODC Specific code Van Olst de Graaf & Co BV Other Company CA HMU Specific code Barlock Murray Underwriting Limited Other Other Company US SMG Cell Specific code Barlock Murray Underwriting LLC Other Other Company US MMU USA Specific code Harlock Murray Underwriting LLC Other Other Company US Specific code Harlock Murray Underwriting LLC Other Other Company US Specific code Harlock Murray Underwriting LLC Other Other Company US Specific code Harlock Murray Underwriting LLC Other Other Company US Specific code Again Albangement Limited Other Other Company	9		NEPIA Trust	Specific code			Company	Non-mutual	
GB North Law Specific code Inchit Law Limited Other Company NL VODG Specific code North Legal Limited Other Company CA HMU Specific code Harlock Murray Underwriting Limited Other Company US SRM USA Specific code Harlock Murray Underwriting Limited Other Company VS SMG Cell Specific code Harlock Murray Underwriting LLC Other Company VS SMG Cell Specific code Harlock Murray Underwriting LLC Other Company VS Specific code Aquacutture Risk (Management) Limited Other Company VS Specific code Aquacutture Risk (Management) Limited Other Company VS Specific code Aquacutture Risk (Management) Limited Other Company VS Specific code Aquacutture Risk (Management) Limited Other Company VS Specific code Aquacutture Risk (Management) Limited Other Other	7		BSA	Specific code		Other	Company	Non-mutual	
GB North Legal Faceffic code North Legal Limited Other Company NL VODG Specific code Van Olst de Graaf & Co BV Other Company CA HAU Specific code Harlock Murray Underwriting Limited Other Company US SRM USA Specific code Windward Insurance PCC Limited Other Company US SMIG Cell Specific code Marlock Murray Underwriting LLC Other Company CB ARM Specific code Aduaculture Risk (Management) Limited Other Company CB NG Specific code Aduaculture Risk (Management) Limited Other Company CB NG Specific code Aduaculture Risk (Management) Limited Other Company CB NG Specific code Aduaculture Risk (Management) Limited Other Company	∞		North Law	Specific code			Company	Non-mutual	
NL VODG Specific code Man lost de Graaf & Co BV Other Company CA HMU Specific code Harlock Murray Underwriting Limited Other Company US SMG Cell Specific code Mindward Insurance PCC Limited Other Company US HMU USA Specific code Aquaculture Risk (Management) Limited Other Other Company GB ARM Specific code Aquaculture Risk (Management) Limited Other Other Company GB NGS Specific code Aquaculture Risk (Management) Limited Other Other Company GB NGS Specific code Aquaculture Risk (Management) Limited Other Other Company	6		North Legal	Specific code		Other	Company	Non-mutual	
CA HMU Specific code Factific code <t< td=""><td>10</td><td></td><td>VODG</td><td>Specific code</td><td></td><td>Other</td><td>Company</td><td>Non-mutual</td><td></td></t<>	10		VODG	Specific code		Other	Company	Non-mutual	
US SBM USA Specific code Airvax Bain Management (USA) LLC Other Company GG SMIG Cell Specific code Windward Insurance PCC Limited Other Company US HMU USA Specific code Advaculture Risk (Management) Limited Other Company GB ARM Specific code Advaculture Risk (Management) Limited Other Company US NIS Specific code North Group Services Limited Other Company	=		НМО	Specific code		Other	Company	Non-mutual	
GG SMIG Cell Specific code Windward Insurance PCC Limited Other Company US HMU USA Specific code Harlock Murray Underwriting LLC Other Company GB ARM Specific code Advaculture Risk (Management) Limited Other Company GB NGS Specific code North Group Services Limited Other Company US NS Specific code North Insurance Services Limited Other Company	12		SBM USA	Specific code		Other	Company	Non-mutual	
US HMU USA Specific code Harlock Murray Underwriting LLC Other Other Company GB ARM Specific code Aquaculture Risk (Management) Limited Other Company GB NGS Specific code North Group Services Limited Other Company US NS Specific code North Insurance Services Limited Other Company	13		SMIG Cell	Specific code		Other	Company	Non-mutual	
GB ARM Specific code Aquacutture Risk (Management) Limited Other Company GB NGS Specific code North Group Services Limited Other Company US NIS Specific code North Insurance Services Limited Other Company	4		HMU USA	Specific code		Other	Company	Non-mutual	
GB NGS Specific code North Group Services Limited Other Company US NS Specific code North Insurance Services Limited Other Company	15		ARM	Specific code			Company	Non-mutual	
US NIS Specific code North Insurance Services Limited Other Company	16		NGS	Specific code		Other	Company	Non-mutual	
	17		NIS	Specific code	North Insurance Services Limited		Company	Non-mutual	

5.32.01.22

Undertakings in the scope of the group

					Criteria	Criteria of influence			Inclusion in the scope of Group supervision	ope of Group	Group solvency calculation
్ర క	Identification code of the undertaking	Type of code of the ID of the undertaking	% capital share	% used for the establishment of consolidated accounts	% voting rights	Other criteria	Level of influence	Proportional share used for group solvency calculation	YES/NO	Date of decision if art. 214 is applied	Method used and under method 1, treatment of the undertaking
_ 	C0010 C0020	C0030	C0180	C0190	C0200	C0210	C0220	C0230	C0240	C0250	C0260
	GB XJCO61LLUWTBTNWIXO53	III							Included in the scope		Method 1: Full consolidation
	GB 549300MOM6330NHVMI67	B	100.00%	100.00%	100.00%		Dominant	100.00%	100.00% Included in the scope		Method 1: Full consolidation
	IE 635400AADIICESCVBE87	IJ I	100.00%	100.00%	100.00%		Dominant	100.00%	100.00% Included in the scope		Method 1: Full consolidation
	SA SMA	Specific code	100.00%	100.00%	100.00%		Dominant	100.00%	100.00% Included in the scope		Method 1: Adjusted equity method
	CN North Shanghai	Specific code	100.00%	100.00%	100.00%		Dominant	100.00%	100.00% Included in the scope		Method 1: Adjusted equity method
	GB NEPIA Trust	Specific code	100.00%	100.00%	100.00%		Dominant	100.00%	100.00% Included in the scope		Method 1: Adjusted equity method
	GB BSA	Specific code	100.00%	100.00%	100.00%		Dominant	100.00%	100.00% Included in the scope		Method 1: Adjusted equity method
	GB North Law	Specific code	100.00%	100.00%	100.00%		Dominant	100.00%	100.00% Included in the scope		Method 1: Adjusted equity method
	GB North Legal	Specific code	100.00%	100.00%	100.00%		Dominant	100.00%	100.00% Included in the scope		Method 1: Adjusted equity method
0	NL VODG	Specific code	82.00%	100.00%	82.00%		Dominant	82.00%	Included in the scope		Method 1: Adjusted equity method
_	СА НМО	Specific code	100.00%	100.00%	100.00%		Dominant	100.00%	100.00% Included in the scope		Method 1: Adjusted equity method
~	US SBM USA	Specific code	100.00%	100.00%	100.00%		Dominant	100.00%	100.00% Included in the scope		Method 1: Adjusted equity method
<u></u>	GG SMIG Cell	Specific code	100.00%	100.00%	100.00%		Dominant	100.00%	100.00% Included in the scope		Method 1: Adjusted equity method
4	US HMU USA	Specific code	100.00%	100.00%	100.00%		Dominant	100.00%	100.00% Included in the scope		Method 1: Adjusted equity method
2	GB ARM	Specific code	100.00%	100.00%	100.00%		Dominant	100.00%	100.00% Included in the scope		Method 1: Adjusted equity method
9	GB NGS	Specific code	100.00%	100.00%	100.00%		Dominant	100.00%	100.00% Included in the scope		Method 1: Adjusted equity method
	US NIS	Specific code	100.00%	100.00%	100.00%		Dominant	100.00%	100.00% Included in the scope		Method 1: Adjusted equity method

Connect

- www.nepia.com
- @NorthPandlClub
- NorthPandlClub
- in The North of England P&I Association Limited
- North P&I Club

Copyright $\mathop{@}$ 2020 The North of England P&I Association Limited